


# **PRODUCT FAMILY DATA SHEET**

# Cree<sup>®</sup> XLamp<sup>®</sup> MC-E LED




MC-E White

#### **PRODUCT DESCRIPTION**

The XLamp MC-E LED is a family of lighting-class, multi-chip LEDs that provides high lumen output in a small package. Compared to discrete LEDs, XLamp MC-E LEDs reduce the distance between LED die, creating a small optical source for excellent optical control and efficient color mixing. XLamp MC-E LEDs can reduce LED system complexity by reducing the number of components required.


Cree XLamp LEDs bring high performance and quality of light to a wide range of lighting applications, including color-changing lighting, portable and personal lighting, outdoor lighting, indoor directional lighting, and entertainment lighting.



MC-E Color

#### **FEATURES**

- Available in white (2600 K 10,000 K CCT), EasyWhite<sup>™</sup>, Dynamic White, or color (RGBW)
- ANSI-compatible neutral & warm white chromaticity bins
- Individually addressable LEDs
- MC-E Dynamic White LEDs have two cool-white (6500 K) and two warm-white (2700 K) LED die
- MC-E EasyWhite LEDs available in 2 and 4-step bins, up to 85 CRI
- Maximum drive current: 700 mA per LED die
- Reflow solderable JEDEC J-STD-020
- Electrically neutral thermal path
- RoHS and REACH-compliant



**MC-E Dynamic White** 

### **TABLE OF CONTENTS**

Flux Characteristics2
Flux Characteristics, Easywhite 3
Characteristics -
Complete Package 4
Characteristics -
Per LED Die (White)4
Characteristics -
Per LED Die (Color)4
Relative Spectral Power
Distribution - White5
Relative Spectral Power
Distribution - Color 5
Relative Flux Output vs Junction
Relative Flux Output vs Junction Temperature
Temperature 6
Temperature6Electrical Characteristics7
Temperature
Temperature
Temperature
Temperature

Copyright © 2008-2012 Cree, Inc. All rights reserved. The information in this document is subject to change without notice. Cree®, the Cree logo and XLamp® are registered trademarks of Cree, Inc.



### FLUX CHARACTERISTICS, WHITE, DYNAMIC WHITE, COLOR (T<sub>1</sub> = 25 °C)

The following tables provide several base order codes for XLamp MC-E. It is important to note that the base order codes listed here are a subset of the total available order codes for the product family. For more order codes, as well as a complete description of the order-code nomenclature, please consult the XLamp MC-E Binning and Labeling document.

Part	Color	CCT / Dominant Wavelength Range		Base order codes Min. Luminous Flux @ 350 mA*		Order Code	
		Min.	Max.	Group	Flux (lm)		
	Co. al Milling	5000 1/		К	370	MCE4WT-A2-0000-000K01	
	Cool White	5000 K	10,000 K	М	430	MCE4WT-A2-0000-000M01	
	Neutrel M/bite	3700 K	5000 K	J	320	MCE4WT-A2-0000-000JE4	
White	Neutral White	3700 K	5000 K	К	370	MCE4WT-A2-0000-000KE4	
				G	240	MCE4WT-A2-0000-000GE7	
	Warm White	2600 K	3700 K	Н	280	MCE4WT-A2-0000-000HE7	
				J	320	MCE4WT-A2-0000-000JE7	
	2 cool-white die	6500 K		К	100		
	2 warm-white die	270	0 K	G	70	MCEDWT-A1-0000-0000A1001	
Dynamic White	2 cool-white die	600	0 K	К	100		
	2 warm-white die	270	0 K	G	70	MCEDWT-A1-0000-0000A1002	
	Red	620 nm	630 nm	30.6			
	Green	520 nm	535 nm	A5	67.2	MCE4CT-A2-0000-00A5AAAA1	
	Blue	450 nm	465 nm	AJ	8.2	MCL4C1-AZ-0000-00AJAAAAI	
Calar	Cool White	5700 K	7000 K		100		
Color	Red	620 nm	630 nm		30.6		
	Green	520 nm	535 nm	A4	67.2	MCE4CT-A2-0000-00A4AAAB1	
	Blue	450 nm	465 nm	A4	8.2	MCL4C1-A2-0000-00A4AAAB1	
	Neutral White	3700 K	4300 K		80		

Notes:

- Cree maintains a tolerance of ±7% on flux and power measurements, ±0.005 on chromaticity (CCx, CCy) measurements and ±2 on CRI measurements.
- Typical CRI for cool white and neutral white (3700 K 10,000 K CCT) is 75.
- Typical CRI for warm white (2600 K 3700 K CCT) is 80.
- Flux and chromaticity are measured with each LED die connected to independent drive circuits at 350 mA. The flux and chromaticity of XLamp MC-E White are measured with all LEDs lit simultaneously. The flux and color of each LED in XLamp MC-E Dynamic White and MC-E Color are measured individually.



### FLUX CHARACTERISTICS, EASYWHITE MC-E LEDS (T<sub>1</sub> = 25 °C)

The following table provides order codes for XLamp MC-E EasyWhite LEDs. For a complete description of the order-code nomenclature, please consult the XLamp MC-E Binning and Labeling document.

Color CCT		Base Order Codes Min. Luminous Flux @ 350 mA, 25 ° C		2	-Step Order Code	4-Step Order Code		
	Range	Group	Flux (lm)	Chromaticity Region		Chromaticity Region		
	4000 K	К	370	40H	MCEEZW-A1-0000-0000K040H	40F	MCEEZW-A1-0000-0000K040F	
	4000 K	J	320	400	MCEEZW-A1-0000-0000J040H	406	MCEEZW-A1-0000-0000J040F	
	3500 K	J	320	35H	MCEEZW-A1-0000-0000J035H	35F	MCEEZW-A1-0000-0000J035F	
Standard CRI	3300 K	н	280	лсс	MCEEZW-A1-0000-0000H035H	225	MCEEZW-A1-0000-0000H035F	
EasyWhite	3000 K	J	320	30H	MCEEZW-A1-0000-0000J030H	30F	MCEEZW-A1-0000-0000J030F	
	3000 K	Н	280	2011	MCEEZW-A1-0000-0000H030H	201	MCEEZW-A1-0000-0000H030F	
	2700 K	J	320	27H	MCEEZW-A1-0000-0000J027H	27F	MCEEZW-A1-0000-0000J027F	
	2700 K	Н	280	270	MCEEZW-A1-0000-0000H027H	275	MCEEZW-A1-0000-0000H027F	
	4000 K	К	370	40H	MCEEZW-H1-0000-0000K040H	40F	MCEEZW-H1-0000-0000K040F	
	4000 K	J	320	4011	MCEEZW-H1-0000-0000J040H		MCEEZW-H1-0000-0000J040F	
	3500 K	J	320	35H	MCEEZW-H1-0000-0000J035H	35F	MCEEZW-H1-0000-0000J035F	
80-CRI Minimum	2200 K	Н	280	1166	MCEEZW-H1-0000-0000H035H		MCEEZW-H1-0000-0000H035F	
EasyWhite	3000 K	J	320	30H	MCEEZW-H1-0000-0000J030H	30F	MCEEZW-H1-0000-0000J030F	
	3000 K	Н	280	5011	MCEEZW-H1-0000-0000H030H	50F	MCEEZW-H1-0000-0000H030F	
	2700 K	J	320	27H	MCEEZW-H1-0000-0000J027H	27F	MCEEZW-H1-0000-0000J027F	
	2700 K	Н	280	2711	MCEEZW-H1-0000-0000H027H		MCEEZW-H1-0000-0000H027F	
	3000 K	Н	280	30H	MCEEZW-P1-0000-0000H030H	30F	MCEEZW-P1-0000-0000H030F	
85-CRI Minimum	3000 K	G	240	5011	MCEEZW-P1-0000-0000G030H	JUF	MCEEZW-P1-0000-0000G030F	
EasyWhite	2700 K	Н	280	27H	MCEEZW-P1-0000-0000H027H	27F	MCEEZW-P1-0000-0000H027F	
	2700 K	G	240	2711	MCEEZW-P1-0000-0000G027H	271	MCEEZW-P1-0000-0000G027F	

#### Notes:

- For Standard CRI parts, the typical CRI is 80 for 4000 and 3500 K CCT parts and typical CRI is 82 for 3000 and 2700 K CCT.
- Cree maintains a tolerance of ±7% on flux and power measurements, ±0.005 on chromaticity (CCx, CCy) measurements and ±2 on CRI measurements.
- Flux and chromaticity are measured with each LED die connected to independent drive circuits at 350 mA and with all LEDs lit simultaneously.



### **CHARACTERISTICS - COMPLETE PACKAGE**

The following table lists the product characteristics for the XLamp MC-E LED package.

Characteristics	Unit	Minimum	Typical	Maximum
Thermal Resistance, junction to solder point - white	°C/W		3	
Thermal Resistance, junction to solder point - color	°C/W		4	
Viewing Angle (FWHM) - white	degrees		110	
Viewing Angle (FWHM) - color	degrees		115	
ESD Classification (HBM per Mil-Std-883D)			Class 2	
LED Junction Temperature	°C			150

### CHARACTERISTICS - PER LED DIE (WHITE, EASYWHITE, DYNAMIC WHITE)

The following table lists the product characteristics of each individual LED die within the XLamp MC-E White LED package.

Characteristics	Unit	Minimum	Typical	Maximum
Temperature Coefficient of Voltage	mV/°C		-4	
DC Forward Current	mA			700
Reverse Voltage	V			5
Forward Voltage (@ 350 mA)	V		3.1	3.9
Forward Voltage (@ 700 mA)	V		3.4	

### CHARACTERISTICS - PER LED DIE (COLOR)

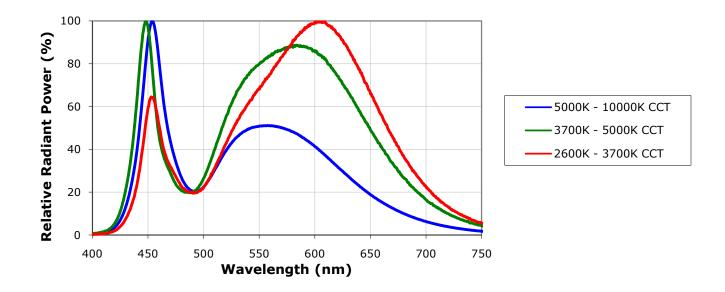
The following table lists the product characteristics for each LED die within the XLamp MC-E Color LED package.

Characteristics	Unit		Red	Green	Blue	White
Temperature Coefficient of Voltage	mV/°C	Тур.	-2	-4	-4	-4
DC Forward Current	mA	Max.	700	700	700	700
Reverse Voltage	V	Max.	5	5	5	5
Forward Voltage (@ 250 mA)	V	Тур.	2.1	3.4	3.2	3.1
Forward Voltage (@ 350 mA)	v	Max.	2.5	3.9	3.9	3.9
Forward Voltage (@ 700 mA)	V	Тур.	2.3	3.7	3.5	3.5



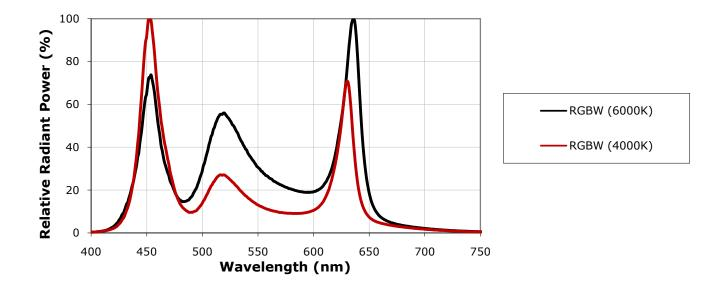
### **RELATIVE SPECTRAL POWER DISTRIBUTION** ( $I_F = 350$ mA PER LED) - WHITE

The following graph represents typical spectral output of the XLamp MC-E White LED with all four LEDs on simultaneously.



### **RELATIVE SPECTRAL POWER DISTRIBUTION (I**<sub>F</sub> = 350 mA PER LED) - COLOR

The following graph represents typical spectral output of the XLamp MC-E Color LED with all four LEDs on simultaneously.

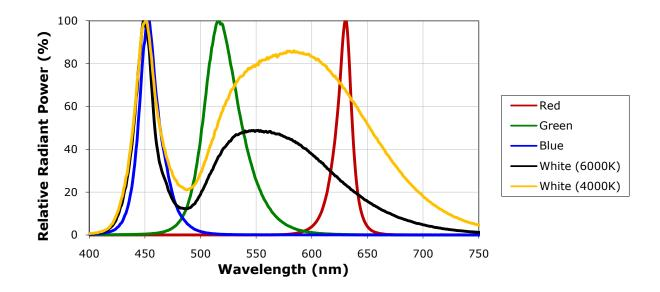






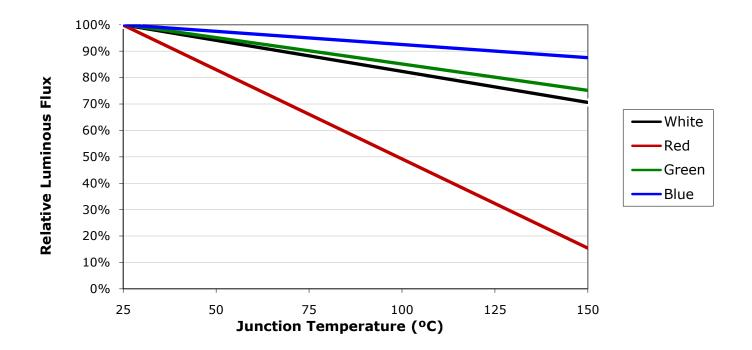
### **RELATIVE SPECTRAL POWER DISTRIBUTION** ( $I_F = 350$ mA PER LED) - COLOR (CONTINUED)

The following graph represents typical spectral output of the XLamp MC-E Color LED with each LED on independently.



### **RELATIVE FLUX OUTPUT VS JUNCTION TEMPERATURE (I**<sub>F</sub> = 350 mA)

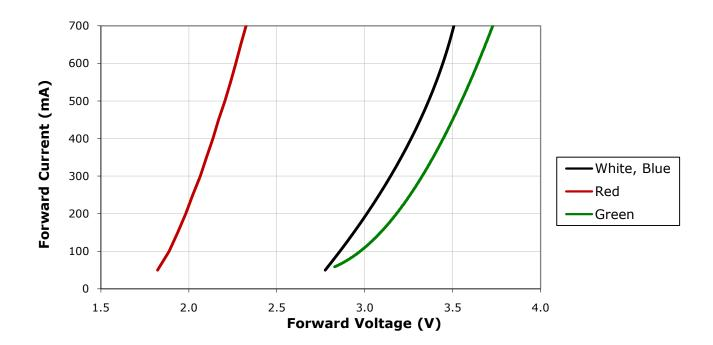
The following graph represents typical performance of each LED die in the XLamp MC-E LED.





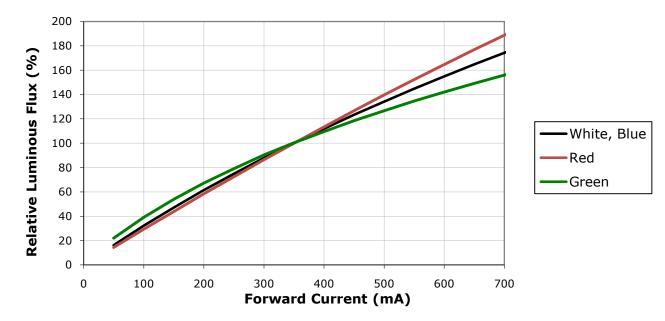
### **ELECTRICAL CHARACTERISTICS (T<sub>1</sub> = 25 °C)**

The following graph represents typical performance of each LED die in the XLamp MC-E LED.



### **RELATIVE INTENSITY VS. CURRENT (T<sub>1</sub> = 25 °C)**

The following graph represents typical performance of each LED die in the XLamp MC-E LED.

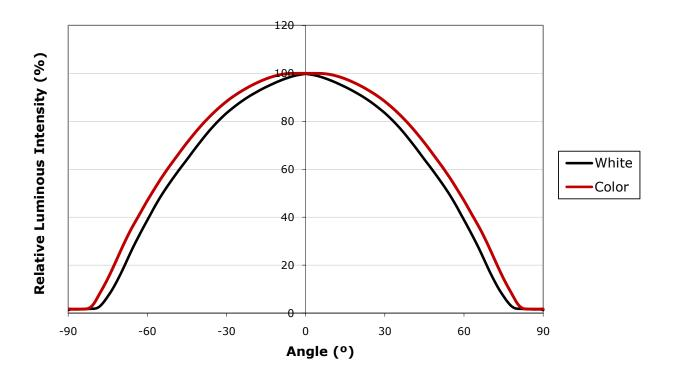


Copyright © 2008-2012 Cree, Inc. All rights reserved. The information in this document is subject to change without notice. Cree®v, the Cree logo and XLamp® are registered trademarks of Cree, Inc.



### **TYPICAL SPATIAL RADIATION PATTERN**

The following graph represents typical output of the XLamp MC-E LED with all four LEDs on simultaneously.

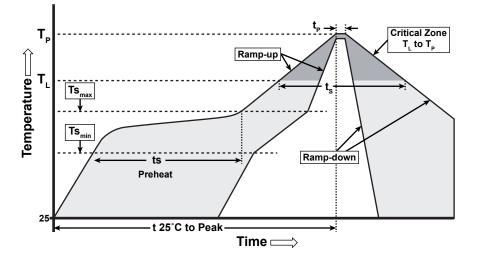




### **REFLOW SOLDERING CHARACTERISTICS**

In testing, Cree has found XLamp MC-E LEDs to be compatible with JEDEC J-STD-020C, using the parameters listed below. As a general guideline, Cree recommends that users follow the recommended soldering profile provided by the manufacturer of solder paste used.

Note that this general guideline may not apply to all PCB designs and configurations of reflow soldering equipment.



IPC/JEDEC J-STD-020C

Profile Feature	Lead-Based Solder	Lead-Free Solder	
Average Ramp-Up Rate (Ts <sub>max</sub> to Tp)	3 °C/second max.	3 °C/second max.	
Preheat: Temperature Min (Ts <sub>min</sub> )	100 °C	150 °C	
Preheat: Temperature Max (Ts <sub>max</sub> )	150 °C	200 °C	
Preheat: Time (ts <sub>min</sub> to ts <sub>max</sub> )	60-120 seconds	60-180 seconds	
Time Maintained Above: Temperature $(T_L)$	183 °C	217°C	
Time Maintained Above: Time $(t_L)$	60-150 seconds	60-150 seconds	
Peak/Classification Temperature (Tp)	215 °C	260 °C	
Time Within 5 °C of Actual Peak Temperature (tp)	10-30 seconds	20-40 seconds	
Ramp-Down Rate	6 °C/second max.	6 °C/second max.	
Time 25 °C to Peak Temperature	6 minutes max.	8 minutes max.	

Note: All temperatures refer to topside of the package, measured on the package body surface.



#### NOTES

#### **Lumen Maintenance Projections**

Cree now uses standardized IES LM-80-08 and TM-21-11 methods for collecting long-term data and extrapolating LED lumen maintenance. For information on the specific LM-80 data sets available for this LED, refer to the public LM-80 results document at www.cree.com/xlamp\_app\_notes/LM80\_results.

#### **Moisture Sensitivity**

XLamp MC-E LEDs are shipped in sealed, moisture-barrier bags (MBB) designed for long shelf life. If XLamp MC-E LEDs are exposed to moist environments after opening the MBB packaging but before soldering, damage to the LED may occur during the soldering operation. The derating table at right defines the maximum exposure time (in days) for

<b>T</b>	Maximum Percent Relative Humidity								
Temperature	30%	40%	50%	60%	70%	80%	90%		
30 °C	9	5	4	3	1	1	1		
25 °C	12	7	5	4	2	1	1		
20 °C	17	9	7	6	2	2	1		

an XLamp MC-E LED in the listed humidity and temperature conditions. LEDs with exposure time longer than the time specified below must be baked according to the baking conditions listed here.

Cree recommends keeping XLamp LEDs in their sealed moisture-barrier packaging until immediately prior to use. Cree also recommends returning any unused LEDS to the resealable moisture-barrier bag and closing the bag immediately after use.

### **Baking Conditions**

It is not necessary to bake all XLamp MC-E LEDs. Only the LEDs that meet all of the following criteria must be baked:

- LEDs that have been removed from the original MBB packaging.
- LEDs that have been exposed to a humid environment longer than listed in the Moisture Sensitivity section above.
- LEDs that have not been soldered.

LEDs should be baked at 80 °C for 24 hours. LEDs may be baked on the original reels. Remove LEDs from MBB packaging before baking. Do not bake parts at temperatures higher than 80 °C. This baking operation resets the exposure time as defined in the Moisture Sensitivity section above.

#### **Storage Conditions**

XLamp MC-E LEDs that have been removed from original MBB packaging but not soldered yet should be stored in a room or cabinet that will maintain an atmosphere of  $25 \pm 5$  °C and no greater than 10% RH. For LEDs stored in these conditions, storage time does not add to exposure time as defined in the above Moisture Sensitivity section.

#### **RoHS Compliance**

The levels of environmentally sensitive, persistent biologically toxic (PBT), persistent organic pollutants (POP), or otherwise restricted materials in this product are below the maximum concentration values (also referred to as the threshold limits) permitted for such substances, or are used in an exempted application, in accordance with EU Directive



2002/95/EC on the restriction of the use of certain hazardous substances in electrical and electronic equipment (RoHS), as amended through April 21, 2006.

### Vision Advisory Claim

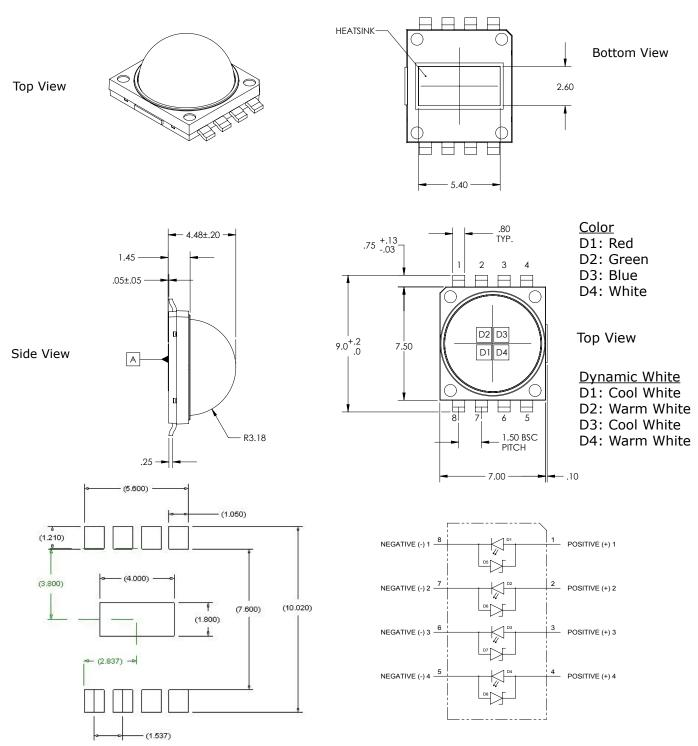
WARNING. Do not look at exposed LED lamps in operation. Eye injury can result. For more information about LEDs and eye safety, please refer to the Cree LED Eye Safety Application Note (www.cree.com/xlamp\_app\_notes/led\_eye\_safety).



## **XLAMP MC-E LEDS**

### **MECHANICAL DIMENSIONS**





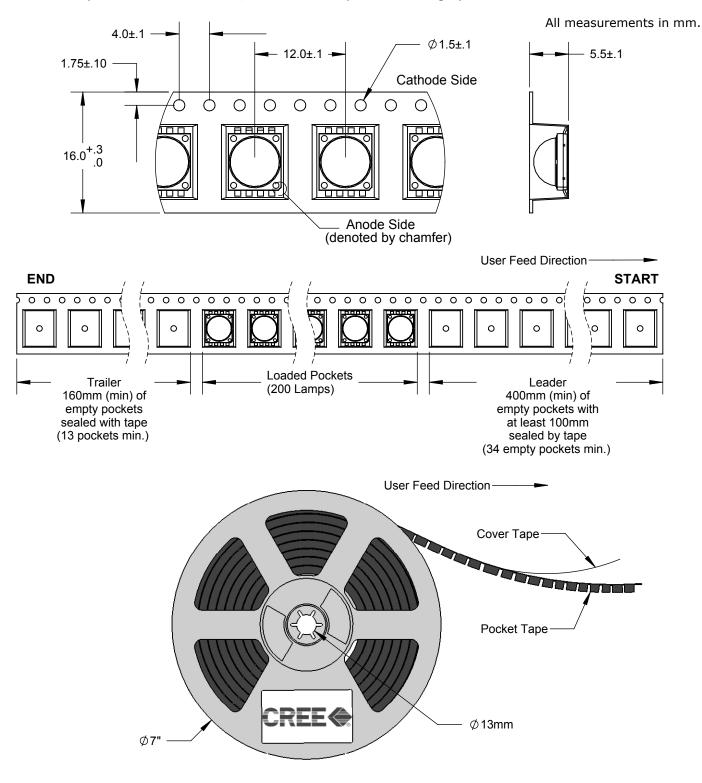
Recommended PCB Solder Pad

Copyright © 2008-2012 Cree, Inc. All rights reserved. The information in this document is subject to change without notice. Cree®v, the Cree logo and XLamp® are registered trademarks of Cree, Inc.



### TAPE AND REEL

All Cree carrier tapes conform to EIA-481D, Automated Component Handling Systems Standard.





### PACKAGING

