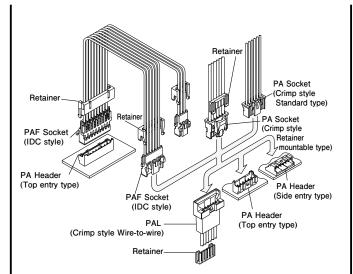


PA FAMILY SERIES/PA • PAF • PAL CONNECTORS

2.0 mm pitch/Wire-to-board (Crimp style/IDC) / Wire-to-wire (Crimp style/IDC)



Based upon wire-to-board crimp style PA connectors, the PA series family of connector have been expanded to meet the requirement of complex wire harness of 2.0 mm pitch connectors with secure locking mechanism thanks to the additional line up of wire-to-board IDC style PAF connectors and wire-to-wire crimp style PAL connectors.

- Secure locking device
- Interchangeable between crimp and IDC socket
- Secondary retainers
- Harness variation

PA connector (Standard type, Retainer mountable type)

- Highly reliable contact
- Insertion guide mechanism
- Flanged press pin

PAF connector

- The industry's first secure lock ID connectors
- Metallic strain relief
- Retainer with four locking points

PAL connector

- The industry's first wire to wire 2.0 mm pitch retainer mountable type connector.
- Either with or without panel lock can be selected according to application.

Standards

Recognized E60389

Specifications

PA Connector (Standard type)

Current rating: 3 A AC/DC (AWG #22)

Voltage rating: 250 V AC/DC

Temperature range: -25°C to +85°C

(including temperature rise in applying electrical current)

Contact resistance: Initial value/ 10 mΩ max.
 After environmental tests/ 20 mΩ max.

• Insulation resistance: Initial/ 1,000 M Ω min.

• Withstanding voltage: 800 VAC/minute

 Applicable wire: Conductor size/ AWG #28 to #22 Insulation O.D./ 0.76 to 1.5 mm

· Applicable PC board thickness: 1.6 mm

PA Connector (Retainer mountable type)

Current rating: 3 A AC/DC (AWG #22)

Voltage rating: 100 V AC/DC

Temperature range: -25℃ to +85℃

(including temperature rise in applying electrical current)

Contact resistance: Initial value/ 15 mΩ max.

After environmental tests/ 25 m Ω max.

• Insulation resistance: Initial/ 1,000 $M\Omega$ min.

Withstanding voltage: 800 V AC/minute

Applicable wire: AWG #26 to #22

PAF Connector

Current rating: 1.0 A AC/DC (AWG #26)

Voltage rating: 100 V AC/DC

• Temperature range: -25°C to +85°C

(including temperature rise in applying electrical current)

• Contact resistance: Initial value/ 15 m Ω max.

After environmental tests/ 25 m Ω max.

• Insulation resistance: Initial/ 1,000 M Ω min.

Withstanding voltage: 800 VAC/minute

Applicable wire: UL1061(Contact JST for details regarding other UL wires.)

AWG #26

Conductor/ 7 strands, tin-coated annealed copper

Insulation O.D./ 0.9 to 1.0 mm

PAL Connector

Current rating: 3 A AC/DC (AWG #22)

Voltage rating: 100 V AC/DC

• Temperature range: -25°C to +85°C

(including temperature rise in applying electrical current)

Contact resistance: Initial value/ 15 mΩ max.

After environmental tests/ 25 m Ω max.

• Insulation resistance: Initial/ 1,000 M Ω min.

Withstanding voltage: 800 VAC/minute

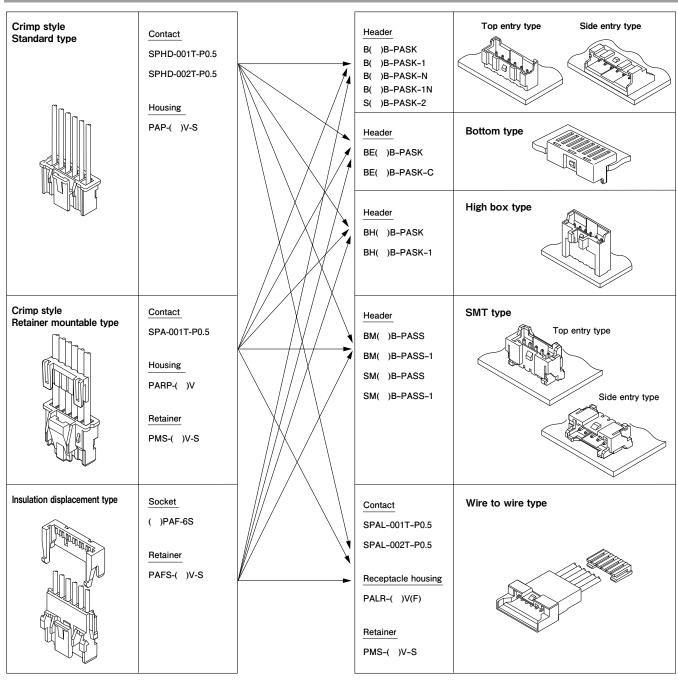
Applicable wire: AWG #28 to #22

Applicable panel thickness: 0.5 to 2.0 mm

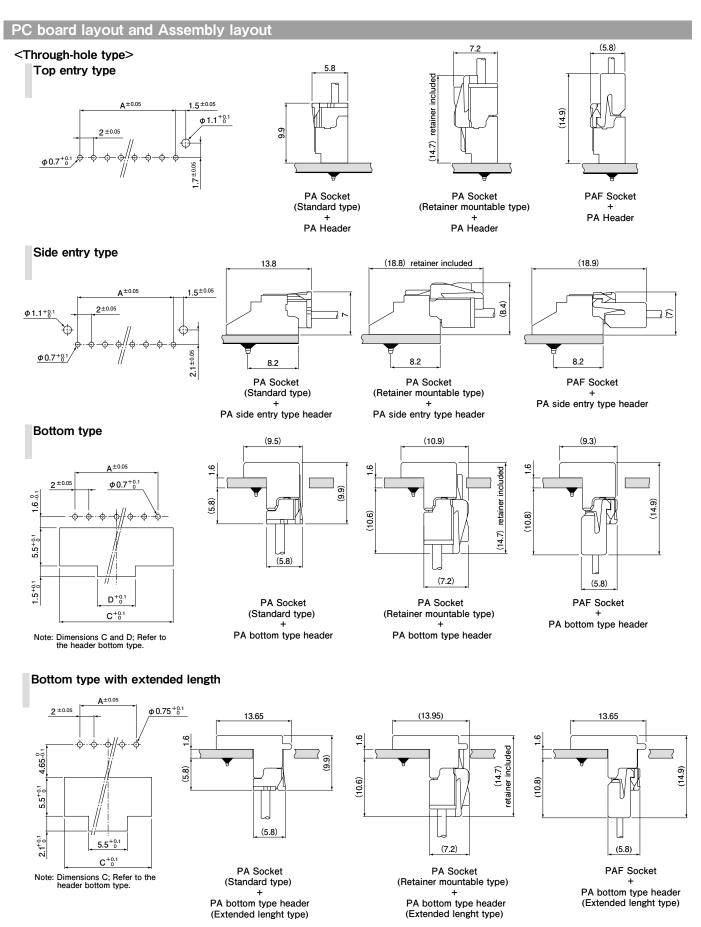
- * In using the products, refer to "Handling Precautions for Terminals and Connectors" described on our website (Technical documents of Product information page).
- * RoHS2 compliance
- * Dimensional unit: mm
- * Contact JST for details.

PA FAMILY SERIES / PA • PAF • PAL CONNECTORS

List of combinations



PA FAMILY SERIES / PA • PAF • PAL CONNECTORS



Note: 1. The above figure is the figure viewed from the connector mounting side.

- 2. Tolerances are non-cumulative: \pm 0.05 mm for all centers.
- 3. Hole dimensions differ according to the type of PC board and piercing method. The dimensions above should serve as a guideline. Contact JST for details.

PA FAMILY SERIES / PA • PAF • PAL CONNECTORS

PC board layout and Assembly layout

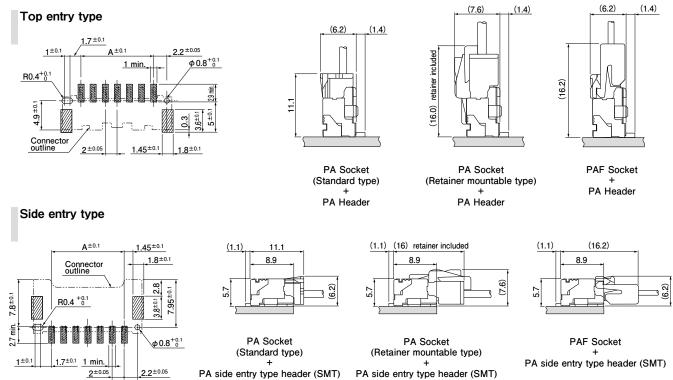
High box type retainer included A ±0.05 1.5 ±0.05 φ1.1^{+0.1} 2^{±0.05} 20.9 $\phi 0.7^{+0.0}$ 15.9 (20.7) PA Socket PA Socket **PAF Socket** (Standard type) (Retainer mountable type) PA high box type header PA high box type header PA high box type header

- Note: 1. The above figure is the figure viewed from the connector mounting side.

 - 2. Tolerances are non-cumulative: ± 0.05 mm for all centers.

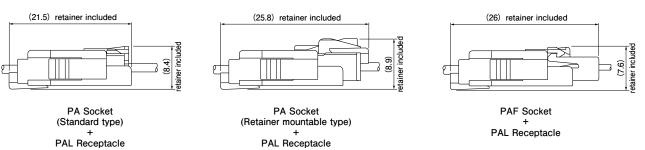
 3. Hole dimensions differ according to the type of PC board and piercing method. The dimensions above should serve as a guideline. Contact JST for details.

<SMT type>



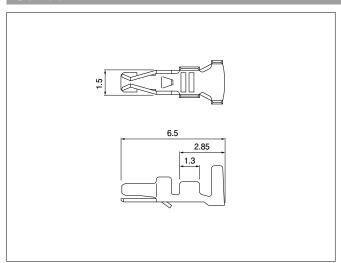
- Note: 1. The above figure is the figure viewed from the connector mounting side.
 - 2. Tolerances for the centers of pattern on PCB is \pm 0.05, and shall be not cumulative more than \pm 0.1.
 - 3. The dimensions above should serve as a guideline. Contact JST for details.

<Wire-to-wire>



PA FAMILY SERIES / PA CONNECTOR (Crimp style Standard type)

Contact



Model No.	Applicable wire		Insulation O.D.	Q'ty/
woder No.	mm ²	AWG #	(mm)	reel
SPHD-001T-P0.5	0.13~0.33	26~22	1.0~1.5	8,000
SPHD-002T-P0.5	0.08~0.21	28~24	0.76~1.5	8,000

Material and Finish

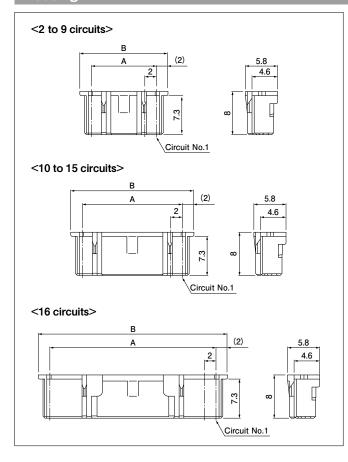
Phosphor bronze, tin-plated(reflow treatment)

RoHS2 compliance

Contact	Crimping		Applicator	
		Crimp applicator	Dies	Crimp applicator with dies
SPHD-002T-P0.5		1440 1 40	MK/SPHD-002-05	APLMK SPHD002-05
SPHD-001T-P0.5	AP-K2N	MKS-L-10	MK/SPHD-001-05	APLMK SPHD001-05

Note: Contact JST for fully automatic crimping applicator.

Housing



No. of	Model No.	Dimension	ons (mm)	Q'ty/
circuits	wiodei No.	Α	В	bag
2	PAP-02V-S	2.0	6.0	1,000
3	PAP-03V-S	4.0	8.0	1,000
4	PAP-04V-S	6.0	10.0	1,000
5	PAP-05V-S	8.0	12.0	1,000
6	PAP-06V-S	10.0	14.0	1,000
7	PAP-07V-S	12.0	16.0	1,000
8	PAP-08V-S	14.0	18.0	1,000
9	PAP-09V-S	16.0	20.0	1,000
10	PAP-10V-S	18.0	22.0	1,000
11	PAP-11V-S	20.0	24.0	1,000
12	PAP-12V-S	22.0	26.0	1,000
13	PAP-13V-S	24.0	28.0	1,000
14	PAP-14V-S	26.0	30.0	1,000
15	PAP-15V-S	28.0	32.0	1,000
16	PAP-16V-S	30.0	34.0	1,000

Material and Finish
PA 66, UL94V-0, natural (white)

RoHS2 compliance

<For reference> As the color identification,

the following alphabet shall be put in the underlined part.

For availability, delivery and minimum order quantity, contact JST.

ex. PAP-02V-<u>S</u>

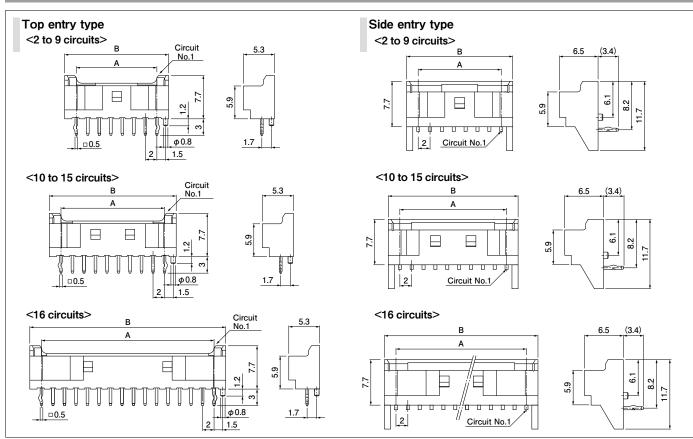
S...natural (white)

 $\label{eq:K...black} \mbox{K...red E...blue } \mbox{M...green } \mbox{O...orange } \mbox{N...brown}$

 $P...purple \quad PK...pink \quad Y...yellow \quad L...lemon \quad yellow \quad FY...vivid \quad yellow \quad$

LE...light blue H...gray TR...tomato red

Through-hole type shrouded header



Top entry type

No. of	Mode	el No.	Dimension	ons (mm)	Q'ty/
circuits	Without boss	With a boss	Α	В	box
2 (Note1)	B02B-PAFYK-A	B02B-PAFYK-1A	2.0	6.0	1,000
2	B02B-PASK	B02B-PASK-1	2.0	6.0	1,000
3	B03B-PASK	B03B-PASK-1	4.0	8.0	1,000
4	B04B-PASK	B04B-PASK-1	6.0	10.0	1,000
5	B05B-PASK	B05B-PASK-1	8.0	12.0	500
6	B06B-PASK	B06B-PASK-1	10.0	14.0	500
7	B07B-PASK	B07B-PASK-1	12.0	16.0	500
8	B08B-PASK	B08B-PASK-1	14.0	18.0	500
9	B09B-PASK	B09B-PASK-1	16.0	20.0	500
10	B10B-PASK	B10B-PASK-1	18.0	22.0	500
11	B11B-PASK	B11B-PASK-1	20.0	24.0	250
12	B12B-PASK	B12B-PASK-1	22.0	26.0	250
13	B13B-PASK	B13B-PASK-1	24.0	28.0	250
14	B14B-PASK	B14B-PASK-1	26.0	30.0	250
15	B15B-PASK	B15B-PASK-1	28.0	32.0	250
16	B16B-PASK	B16B-PASK-1	30.0	34.0	250

Material and Finish

Post: Copper alloy, copper-undercoated, tin-plated (reflow treatment) Wafer: Glass-filled PBT, UL94V-0, natural (white) (Note1) PA 66. vivid vellow

RoHS2 compliance This product displays (LF)(SN) on a label.

<For reference> As the color identification,

the following alphabet shall be put in the underlined part.

For availability, delivery and minimum order quantity, contact JST.

ex. B02B-PASK

S...natural (white)

K...black R...red E...blue M...green O...orange N...brown
P...purple PK...pink Y...yellow L...lemon yellow FY...vivid yellow
LE...light blue H...gray TR...tomato red

Side entry type

No. of	Model No.	Dimensions (mm)		Q'ty/
circuits	Woder No.	Α	В	box
2	S02B-PASK-2	2.0	6.0	1,000
3	S03B-PASK-2	4.0	8.0	1,000
4	S04B-PASK-2	6.0	10.0	500
5	S05B-PASK-2	8.0	12.0	500
6	S06B-PASK-2	10.0	14.0	500
7	S07B-PASK-2	12.0	16.0	250
8	S08B-PASK-2	14.0	18.0	250
9	S09B-PASK-2	16.0	20.0	250
10	S10B-PASK-2	18.0	22.0	250
11	S11B-PASK-2	20.0	24.0	250
12	S12B-PASK-2	22.0	26.0	250
13	S13B-PASK-2	24.0	28.0	200
14	S14B-PASK-2	26.0	30.0	200
15	S15B-PASK-2	28.0	32.0	200
16	S16B-PASK-2	30.0	34.0	200

Material and Finish

Post: Copper alloy, copper-undercoated, tin-plated (reflow treatment) Wafer: Glass-filled PBT, UL94V-0, natural (white)

RoHS2 compliance This product displays (LF)(SN) on a label.

<For reference> As the color identification,

the following alphabet shall be put in the underlined part.

For availability, delivery and minimum order quantity, contact JST.

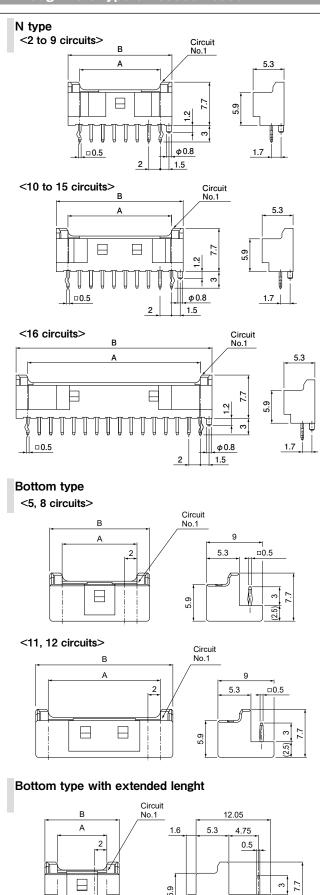
ex. S03B-PASK-2

S...natural (white)

K...black R...red E...blue M...green O...orange N...brown P...purple PK...pink Y...yellow L...lemon yellow LE...light blue

H...gray TR...tomato red

Through-hole type shrouded header



N type

No. of	Mode	el No.	Dimension	ons (mm)	Q'ty/
circuits	Without boss	With a boss	Α	В	box
2	B02B-PASK-N	B02B-PASK-1N	2.0	6.0	1,000
3	B03B-PASK-N	B03B-PASK-1N	4.0	8.0	1,000
4	B04B-PASK-N	B04B-PASK-1N	6.0	10.0	1,000
5	B05B-PASK-N	B05B-PASK-1N	8.0	12.0	500
6	B06B-PASK-N	B06B-PASK-1N	10.0	14.0	500
7	B07B-PASK-N	B07B-PASK-1N	12.0	16.0	500
8	B08B-PASK-N	B08B-PASK-1N	14.0	18.0	500
9	B09B-PASK-N	B09B-PASK-1N	16.0	20.0	500
10	B10B-PASK-N	B10B-PASK-1N	18.0	22.0	500
11	B11B-PASK-N	B11B-PASK-1N	20.0	24.0	250
12	B12B-PASK-N	B12B-PASK-1N	22.0	26.0	250
13	B13B-PASK-N	B13B-PASK-1N	24.0	28.0	250
14	B14B-PASK-N	B14B-PASK-1N	26.0	30.0	250
15	B15B-PASK-N	B15B-PASK-1N	28.0	32.0	250
16	B16B-PASK-N	B16B-PASK-1N	30.0	34.0	250

Material and Finish

Post: Copper alloy, copper-undercoated, tin-plated (reflow treatment) Wafer: Glass-filled PA 66, UL94V-0, natural

RoHS2 compliance This product displays (LF)(SN) on a label.

Bottom type

No. of	Model No.	Dimensions (mm)				Q'ty/
circuits	widder No.	Α	В	С	D	bag
5	BE05B-PASK	8.0	12.0	12.4	5.5	300
8	BE08B-PASK	14.0	18.0	18.4	5.5	200
11	BE11B-PASK	20.0	24.0	24.4	12.0	150
12	BE12B-PASK	22.0	26.0	26.4	12.0	150

Material and Finish

Post: Copper alloy, copper-undercoated, tin-plated (reflow treatment) Wafer: Glass-filled PBT, UL94V-0, natural

RoHS2 compliance This product displays (LF)(SN) on a label. Note: Dimemsions C and D; Refer to the PCB layout bottom type (page 3).

Bottom type with extended lenght

No. of	Model No.	Dime	Q'ty/		
circuits	Widdel No.	Α	В	С	box
4	BE04B-PASK-C	6.0	10.0	10.4	1,050
5	BE05B-PASK-C	8.0	12.0	12.4	875
6	BE06B-PASK-C	10.0	14.0	14.4	750

Material and Finish

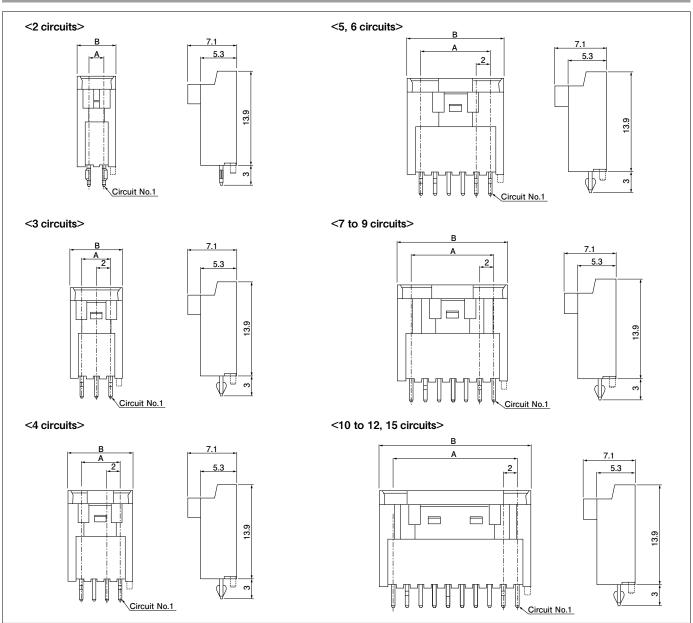
Post: Copper alloy, copper-undercoated, tin-plated (reflow treatment) Wafer: Glass-filled PA 66, UL94V-0, natural

RoHS2 compliance This product displays (LF)(SN) on a label.

Note: 1. Dimemsions C; Refer to the PCB layout bottom type (page 3).

2. Not UL approved.

Shrouded header <High box type>



No. of	Mode	el No.	Dimensi	ons(mm)	Q'ty/
circuits	Without a boss	With a boss	Α	В	box
2	BH02B-PASK	BH02B-PASK-1	2.0	6.0	900
3	BH03B-PASK	BH03B-PASK-1	4.0	8.0	675
4	BH04B-PASK	BH04B-PASK-1	6.0	10.0	525
5	BH05B-PASK	BH05B-PASK-1	8.0	12.0	450
6	BH06B-PASK	BH06B-PASK-1	10.0	14.0	375
7	BH07B-PASK	BH07B-PASK-1	12.0	16.0	325
8	BH08B-PASK	BH08B-PASK-1	14.0	18.0	300
9	BH09B-PASK	BH09B-PASK-1	16.0	20.0	250
10	BH10B-PASK	BH10B-PASK-1	18.0	22.0	225
11	BH11B-PASK	BH11B-PASK-1	20.0	24.0	225
12	BH12B-PASK	BH12B-PASK-1	22.0	26.0	200
15	BH15B-PASK	BH15B-PASK-1	28.0	32.0	150

Material and Finish

Post: Copper alloy, copper-undercoated, tin-plated (reflow treatment) Wafer: Glass-filled PBT, UL94V-0, natural (white)

RoHS2 compliance This product displays (LF)(SN) on a label.

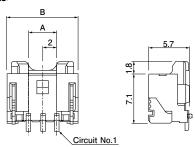
PA FAMILY SERIES

SMT type shrouded header

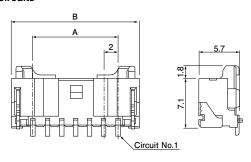
Top entry type <2 to 3 circuits> Shape of the second of

Side entry type

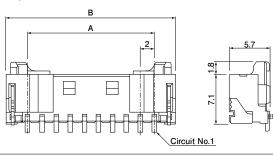
<2 to 3 circuits>



<4 to 9 circuits>



<10 to 13, 15 circuits>



Top entry type

No. of	Mode	el No.	Dimensi	ons(mm)	Q'ty/
circuits	Without a boss	With a boss	Α	В	reel
2	BM02B-PASS-(*)	BM02B-PASS-1-(*)	2.0	8.0	500
3	BM03B-PASS-(*)	BM03B-PASS-1-(*)	4.0	10.0	500
4	BM04B-PASS-(*)	BM04B-PASS-1-(*)	6.0	12.0	500
5	BM05B-PASS-(*)	BM05B-PASS-1-(*)	8.0	14.0	500
6	BM06B-PASS-(*)	BM06B-PASS-1-(*)	10.0	16.0	500
7	BM07B-PASS-(*)	BM07B-PASS-1-(*)	12.0	18.0	500
8	BM08B-PASS-(*)	BM08B-PASS-1-(*)	14.0	20.0	500
9	BM09B-PASS-(*)	BM09B-PASS-1-(*)	16.0	22.0	500
10	BM10B-PASS-(*)	BM10B-PASS-1-(*)	18.0	24.0	500
11	BM11B-PASS-(*)	BM11B-PASS-1-(*)	20.0	26.0	500
12	BM12B-PASS-(*)	BM12B-PASS-1-(*)	22.0	28.0	500
13	BM13B-PASS-(*)	BM13B-PASS-1-(*)	24.0	30.0	500
15	BM15B-PASS-(*)	BM15B-PASS-1-(*)	28.0	34.0	500

Material and Finish

Post: Copper alloy, copper-undercoated, tin-plated (reflow treatment) Wafer: PA, UL94V-0, natural (ivory)

Solder tab: Copper alloy, copper-undercoated, tin-plated (reflow treatment)

RoHS2 compliance This product displays (LF)(SN) on a label. Note: (*): TF...taping product

TFT...taping product with suction tape.

Side entry type

No. of	Mode	el No.	Dimensi	ons(mm)	Q'ty/
circuits	Without a boss	With a boss	Α	В	reel
2	SM02B-PASS-(*)	SM02B-PASS-1-(*)	2.0	8.0	1,000
3	SM03B-PASS-(*)	SM03B-PASS-1-(*)	4.0	10.0	1,000
4	SM04B-PASS-(*)	SM04B-PASS-1-(*)	6.0	12.0	1,000
5	SM05B-PASS-(*)	SM05B-PASS-1-(*)	8.0	14.0	1,000
6	SM06B-PASS-(*)	SM06B-PASS-1-(*)	10.0	16.0	1,000
7	SM07B-PASS-(*)	SM07B-PASS-1-(*)	12.0	18.0	1,000
8	SM08B-PASS-(*)	SM08B-PASS-1-(*)	14.0	20.0	1,000
9	SM09B-PASS-(*)	SM09B-PASS-1-(*)	16.0	22.0	1,000
10	SM10B-PASS-(*)	SM10B-PASS-1-(*)	18.0	24.0	1,000
11	SM11B-PASS-(*)	SM11B-PASS-1-(*)	20.0	26.0	1,000
12	SM12B-PASS-(*)	SM12B-PASS-1-(*)	22.0	28.0	1,000
13	SM13B-PASS-(*)	SM13B-PASS-1-(*)	24.0	30.0	1,000
15	SM15B-PASS-(*)	SM15B-PASS-1-(*)	28.0	34.0	1,000

Material and Finish

Post: Copper alloy, copper-undercoated, tin-plated (reflow treatment) Wafer: PA, UL94V-0, natural (ivory)

Solder tab: Copper alloy, copper-undercoated, tin-plated (reflow treatment)

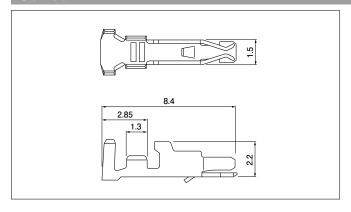
RoHS2 compliance This product displays (LF)(SN) on a label.

Note: (*): TB...taping product

TBT...taping product with suction tape.

PA FAMILY SERIES / PA CONNECTOR (Crimp style Retainer mountable type)

Contact



Model No.	Applicable wire		Insulation O.D.	Q'ty/
woder No.	mm ²	AWG #	(mm)	reel
SPA-001T-P0.5	0.13~0.33	26~22	0.9~1.5	10,000

Material and Finish

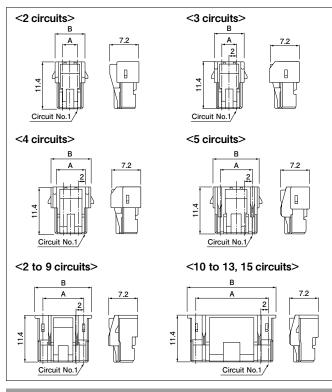
Phosphor bronze, tin-plated (reflow treatment)

RoHS2 compliance

		Crimping		Applicator	
		machine	Crimp applicator	Dies	Crimp applicator with dies
	SPA-001T-P0.5	AP-K2N	MKS-L	MK/SPA-001-05	APLMK SPA001-05

Note: Contact JST for fully automatic crimping applicator.

Housing



No. of	Model No.	Dimension	Q'ty/	
circuits	Model No.	Α	В	bag
2	PARP-02V	2.0	5.4	1,000
3	PARP-03V	4.0	7.4	1,000
4	PARP-04V	6.0	9.4	1,000
5	PARP-05V	8.0	11.4	1,000
6	PARP-06V	10.0	14.0	1,000
7	PARP-07V	12.0	16.0	1,000
8	PARP-08V	14.0	18.0	1,000
9	PARP-09V	16.0	20.0	1,000
10	PARP-10V	18.0	22.0	1,000
11	PARP-11V	20.0	24.0	500
12	PARP-12V	22.0	26.0	500
13	PARP-13V	24.0	28.0	500
15	PARP-15V	28.0	32.0	500

Material and Finish

PA 66, UL94V-0, natural (white)

RoHS2 compliance

Note: Contact JST for Glow Wire compliant connectors.

<For reference> As the color identification,

the following alphabet shall be put in the underlined part.

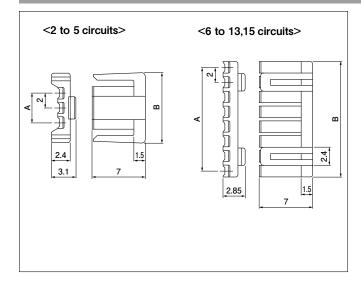
For availability, delivery and minimum order quantity, contact JST.

c. PARP-02V-<u>oo</u>

(blank)...natural (white)

R...red E...blue M...green Y...yellow

Retainer



No. of	Model No.	Dimension	Q'ty/					
circuits	Model No.	Α	В	bag				
2	PMS-02V-S	2.0	7.3	1,000				
3	PMS-03V-S	4.0	9.3	1,000				
4	PMS-04V-S	6.0	11.3	1,000				
5	PMS-05V-S	8.0	13.3	1,000				
6	PMS-06V-S	10.0	11.55	1,000				
7	PMS-07V-S	12.0	13.55	1,000				
8	PMS-08V-S	14.0	15.55	1,000				
9	PMS-09V-S	16.0	17.55	1,000				
10	PMS-10V-S	18.0	19.55	1,000				
11	PMS-11V-S	20.0	21.55	1,000				
12	PMS-12V-S	22.0	23.55	1,000				
13	PMS-13V-S	24.0	25.55	1,000				
15	PMS-15V-S	28.0	29.55	1,000				

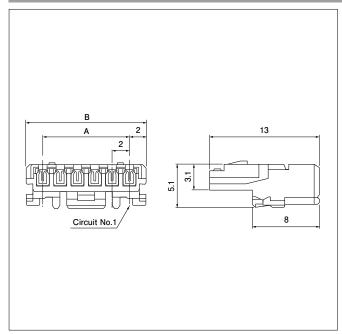
Material and Finish

Glass-filled PA 66, UL94V-0, natural (ivory)

RoHS2 compliance

PA FAMILY SERIES / PAF CONNECTOR (Insulation displacement type)

Receptacle



No. of	Model No.	Dimension	Q'ty/	
circuits	wiodei No.	Α	В	box
2	02PAF-6S	2.0	6.0	1,000
3	03PAF-6S	4.0	8.0	1,000
4	04PAF-6S	6.0	10.0	500
5	05PAF-6S	8.0	12.0	500
6	06PAF-6S	10.0	14.0	500
7	07PAF-6S	12.0	16.0	500
8	08PAF-6S	14.0	18.0	250
9	09PAF-6S	16.0	20.0	250
10	10PAF-6S	18.0	22.0	250
11	11PAF-6S	20.0	24.0	250
12	12PAF-6S	22.0	26.0	250
13	13PAF-6S	24.0	28.0	250
14	14PAF-6S	26.0	30.0	250
15	15PAF-6S	28.0	32.0	250
*16	16PAF-6S	30.0	34.0	250

Material and Finish

Contact: Phosphor bronze, tin-plated (reflow treatment) Housing: PA 66, UL94V-0, natural (white)

RoHS2 compliance Note*: Unlisted in UL.

<For reference> As the color identification,

the following alphabet shall be put in the underlined part.

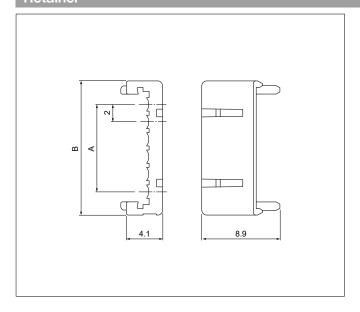
For availability, delivery and minimum order quantity, contact JST.

ex. 02PAF-6<u>S</u>

S...natural (white)

R...red E...blue M...green Y...yellow

Retainer



No. of	Model No.	Dimension	Q'ty/	
circuits	Widdel No.	Α	В	bag
2	PAFS-02V-S	2.0	7.4	1,000
3	PAFS-03V-S	4.0	9.4	1,000
4	PAFS-04V-S	6.0	11.4	1,000
5	PAFS-05V-S	8.0	13.4	1,000
6	PAFS-06V-S	10.0	15.4	1,000
7	PAFS-07V-S	12.0	17.4	1,000
8	PAFS-08V-S	14.0	19.4	1,000
* 9	PAFS-09V-S	16.0	21.4	1,000
*10	PAFS-10V-S	18.0	23.4	1,000
*11	PAFS-11V-S	20.0	25.4	1,000
*12	PAFS-12V-S	22.0	27.4	1,000
*13	PAFS-13V-S	24.0	29.4	1,000
*14	PAFS-14V-S	26.0	31.4	1,000
*15	PAFS-15V-S	28.0	33.4	1,000

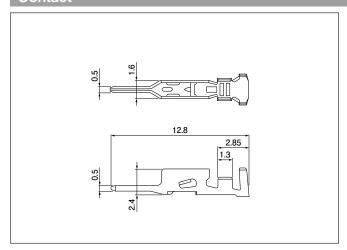
Material and Finish

Glass-filled PA 66, UL94V-0, natural (ivory)

RoHS2 compliance Note*: Unlisted in UL.

PA FAMILY SERIES / PAL CONNECTOR (Wire-to-wire type)

Contact



	Model No.	Applicable wire		Insulation O.D.	Q'ty/	
	Model No.	mm ²	AWG #	(mm)	reel	
	SPAL-001T-P0.5	0.13~0.33	26~22	1.0~1.5	10,000	
-	SPAL-002T-P0.5	0.08~0.21	28~24	0.9~1.5	10,000	

Material and Finish

Phosphor bronze, tin-plated (reflow treatment)

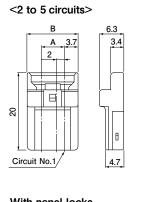
RoHS2 compliance

Ī	Contact	Crimping	Applicator				
	Contact	machine	Crimp applicator	Dies	Crimp appl	icator with dies	
	SPAL-001T-P0.5	AP-K2N	MKS-L	MK/SPAL-001-05	APLMK	SPAL001-05	
	SPAL-002T-P0.5	AP-NZIN	WING-L	MK/SPAL-002-05	APLMK	SPAL002-05	

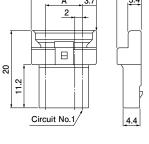
Note: Contact JST for fully automatic crimping applicator.

Housing

Without panel locks

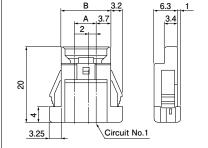


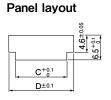
<6 to 8 circuits>



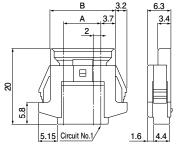
With panel locks

<2 to 4 circuits>

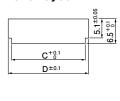




<6 to 8 circuits>



Panel layout



No. of	Model No.	Dimensio	Q'ty/	
circuits	wiodei No.	Α	В	bag
2	PALR-02VF	2.0	9.4	1,000
3	PALR-03VF	4.0	11.4	1,000
4	PALR-04VF	6.0	13.4	1,000
5	PALR-05VF	8.0	15.4	1,000
6	PALR-06VF	10.0	17.4	1,000
7	PALR-07VF	12.0	19.4	1,000
8	PALR-08VF	14.0	21.4	1,000

Material and Finish PA 66, UL94V-0, natural (white)

RoHS2 compliance

No. of	Model No.	Dimensions (mm)				Q'ty/
circuits	Widder No.	Α	В	С	D	bag
2	PALR-02V	2.0	9.4	9.8	13.4	1,000
3	PALR-03V	4.0	11.4	11.8	15.4	1,000
4	PALR-04V	6.0	13.4	13.8	17.4	1,000
6	PALR-06V	10.0	17.4	19.8	21.4	1,000
7	PALR-07V	12.0	19.4	21.8	23.4	1,000
8	PALR-08V	14.0	21.4	23.8	25.4	1,000

Material and Finish

PA 66, UL94V-0, natural (white)

RoHS2 compliance

<For reference> As the color identification,

the following alphabet shall be put in the underlined part. For availability, delivery and minimum order quantity, contact JST.

PALR-02V(F)-oo

(blank)...natural (white)

R...red E...blue M...green Y...yellow

Retainer