# 1/4" Square Single Turn Cermet Trimming Potentiometer

**MODEL 25** 



# ELECTRICAL

Standard Resistance Tolerance Input Voltage, Maximum Power Rating, Watts End Resistance, Maximum 1% or 2 Ohm, whichever is	0 to 2Meg
Power Rating, Watts 0.5 at 70°C derating to 0 at End Resistance, Maximum 1% or 2 Ohm, whichever is	±10%
End Resistance, Maximum 1% or 2 0hm, whichever is	wer rating
	at 125°C
	is greater
Actual Electrical Travel, Nominal	210°
Dielectric Strength 90	900Vrms
Insulation Resistance, Minimum 1,000 Me	Megohms
Resolution Essentially	Ily infinite
Contact Resistance Variation, Maximum 1% or 3 0hm, whichever is	is greater

## ENVIRONMENTAL

Seal	85°C Fluorinert® (No Leaks)
Temperature Coefficient, Maximum	±100ppm/°C
Operating Temperature Range	-55°C to +125°C
Thermal Shock	5 cycles, -55°C to +125°C (2% ΔRT, 2% ΔVR)
Moisture Resistance	Ten 24 hour cycles (3% ΔRT)
Shock, 6ms Sawtooth	100G's ( 1% ΔRT, 1% ΔVR)
Vibration	20G's,10 to 2,000 Hz (1% ΔRT, 1% ΔVR)
High Temperature Exposure	250 hours at 125°C (2% ΔRT, 2% ΔVR)
Rotational Life	200 cycles (2 0hms +3% ΔRT)
Load Life at 0.5 Watts	1,000 hours at 70°C (3% ΔRT, 3% ΔVR)
Resistance to Solder Heat	350°C for 3 sec. (1% ΔRT)

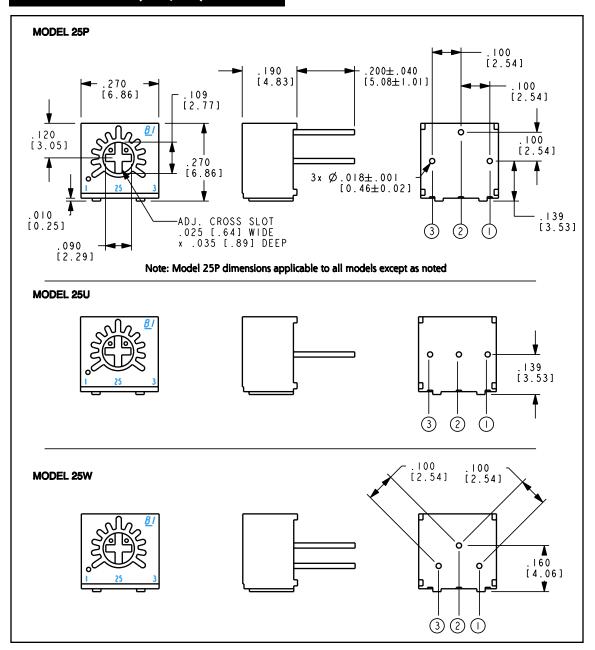
# MECHANICAL

Mechanical Stops	Solid
Stop Strength, Minimum	6 ozin. (500 gr-cm)
Torque, Maximum	3 ozin. (200 gr-cm)
Weight, Nominal	.01 oz. (0.3 grams)

1-17

 $\label{lem:problem} Fluorinert \textcircled{$\mathbb{B}$ is a registered trademark of 3M Company.} \\ Specifications subject to change without notice. \\$ 





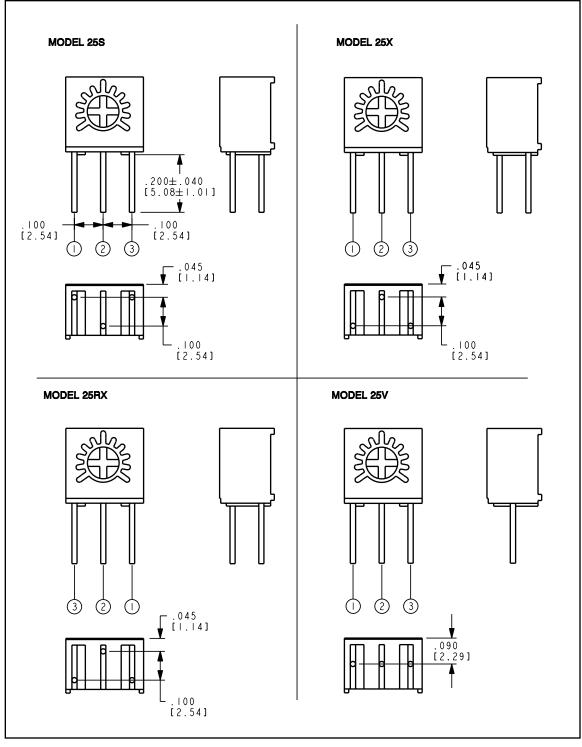
# STANDARD RESISTANCE VALUES, OHMS

10	100	1K	10K	100K	1Meg	
20	200	2K	20K	200K	2Meg	
50	500	5K	50K	500K		



1-18

Model 25





### PACKAGING

Standard: Tubes, all styles, 50 units/tube

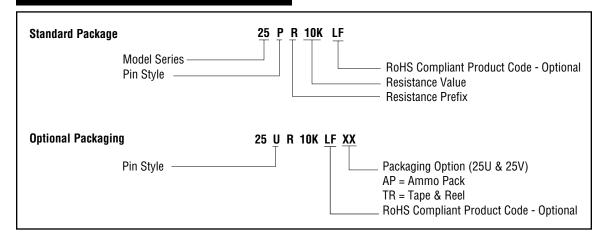
All units oriented with #1 pin to same side.

Option: Tape & Reel, Ammo Pack (Available only for 25U and 25V)

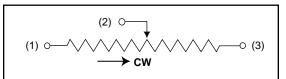
All units oriented with #3 pin towards direction of feed.

	Seat Plane to		
	Centerline of		
	Sprocket Hole	=	.71" (18 mm)
Tape	Width	=	18 mm
	Sprocket	=	Single Hole .50" spacing
	Capacity	=	750 Units U style, 1000 V style
Reel	Diameter	=	14" (363 mm)
Ammo	Tape Fold	=	12"
	Box	=	2.0" x 13.4" x 13.8"
			(50mm x 340mm x 350mm)

### ORDERING INFORMATION



### CIRCUIT DIAGRAM



# NOTES

English equivalents are based on 1 inch  $\,=\,25.4$ mm and are provided for general information only.

Tolerances unless otherwise specified: Linear =  $\pm$  0.3 mm (.01 in.)





1-20

Model 25