


Cree® XLamp® MP-L EasyWhite™ LEDs



PRODUCT DESCRIPTION

The XLamp MP-L EasyWhite LED eliminates traditional chromaticity binning and maximizes lumen density, enabling luminaire and bulb retrofit manufacturers to deliver consistent color required light output to the target end user. XLamp MP-L EasyWhite LEDs can reduce LED-to-LED color variation to within a 2-step MacAdams ellipse around the desired color temperature, which is 94% smaller than the total area of the corresponding ANSI C78.377 color region.

The XLamp MP-L EasyWhite LED is the perfect choice for lighting applications where high luminous flux output is required from a single, small point source. Examples of specific applications include: commercial/retail display spotlights, LED retrofit bulbs, and other indoor general illumination applications.

FEATURES

- Cree EasyWhite color temperatures
- High lumen density
- Wide viewing angle: 125°
- Minimum 80 CRI at 2700 K and 3000 K CCT
- Electrically neutral thermal path
- RoHS-compliant
- UL-recognized component (E349212)

APPLICATIONS

- Commercial/residential directional lighting
- LED retrofit bulbs
- General indoor/outdoor illumination

TABLE OF CONTENTS

Product Characteristics

Troduct Characteristics
Flux Characteristics2
Relative Spectral Power
Distribution3
Electrical Characteristics3
Relative Luminous Flux vs Current
and Solder Point Temperature
(Steady-State Conditions)4
Typical Spatial Distribution4
Reflow Soldering Characteristics 5
Bin and Order-Code Format6
Performance Groups - Brightness 7
Performance Groups –
Chromaticity 7
Cree EasyWhite Color
Temperatures Plotted on the 1931
CIE Curve8
Standard Order Codes and Bins9
Notes10
Mechanical Dimensions 12
Tape and Reel13
Packaging14





PRODUCT CHARACTERISTICS

Characteristics	Unit	Minimum	Typical	Maximum
Solder Point Temperature	°C			110
Viewing Angle (FWHM) - white	degrees		125	
Temperature Coefficient of Voltage (per LED string)	mV/°C		-30	
ESD Classification (HBM per Mil-Std-883D)			Class 2	
Total Power, all strings @ 150 mA	W		11.3	
Total Power, all strings @ 250 mA	W		19.9	
DC Forward Current, per LED string	mA			250
Reverse Current, per LED string	mA			0.1
Forward Voltage @ 150 mA, per LED string	V		25.0	26.0
Forward Voltage @ 250 mA, per LED string	V		26.5	27.5

FLUX CHARACTERISTICS @ 150 mA (T, = 25 °C)

The following table provides several base order codes for XLamp MP-L EasyWhite LEDs. For additional order codes, as well as a complete description of the order-code nomenclature, please reference pages 6 through 9 of this document.

Color CCT		Base Order Codes Min. Luminous Flux (Im)		Order Code	
,	Range	Group	Flux (lm)		
	4000 K	D0	900	MPLEZW-A1-0000-0000D040F	
	4000 K	E0	1000	MPLEZW-A1-0000-0000E040F	
	3500 K	В0	700	MPLEZW-A1-0000-0000B035F	
EasyWhite		C0	800	MPLEZW-A1-0000-0000C035F	
4-Step	3000 K	В0	700	MPLEZW-A1-0000-0000B030F	
	3000 K	C0	800	MPLEZW-A1-0000-0000C030F	
	2700 1/	В0	700	MPLEZW-A1-0000-0000B027F	
	2700 K	C0	800	MPLEZW-A1-0000-0000C027F	

Color		Base Order Codes Min. Luminous Flux (lm)		Order Code	
Rang	Range	Group	Flux (lm)		
	4000 K	D0	900	MPLEZW-A1-0000-0000D040H	
	4000 K	E0	1000	MPLEZW-A1-0000-0000E040H	
	3500 K	В0	700	MPLEZW-A1-0000-0000B035H	
EasyWhite		C0	800	MPLEZW-A1-0000-0000C035H	
2-Step	2000 14	В0	700	MPLEZW-A1-0000-0000B030H	
	3000 K	C0	800	MPLEZW-A1-0000-0000C030H	
	2700 K	В0	700	MPLEZW-A1-0000-0000B027H	
	2700 K	C0	800	MPLEZW-A1-0000-0000C027H	

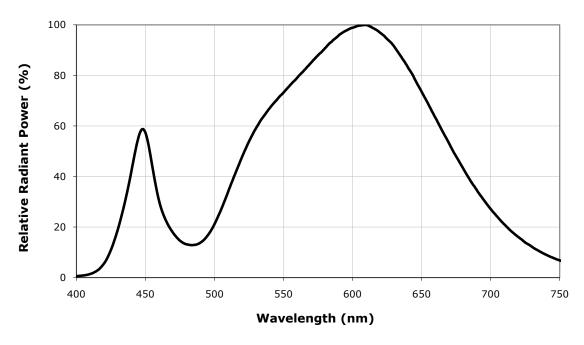
Notes:

- Cree maintains a tolerance of ±7% on flux and power measurements, ±0.005 on chromaticity (CCx, CCy) measurements and ±2 on CRI measurements.
- Minimum CRI for EasyWhite color temperatures 27F, 27H, 30F, 30H is 80.
- Minimum CRI for EasyWhite color temperatures 35F, 35H, 40F, 40H is 77.
- Typical CRI for EasyWhite color temperatures 35F, 35H, 40F, 40H is 80.



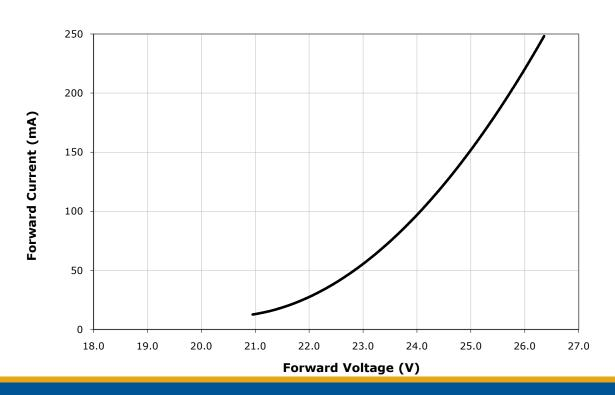
RELATIVE SPECTRAL POWER DISTRIBUTION ($I_F = 150 \text{ mA PER LED}$)

The following graph represents typical spectral output of the XLamp MP-L EasyWhite LED with all LEDs on simultaneously.



ELECTRICAL CHARACTERISTICS $(T_1 = 25 \text{ °C})$

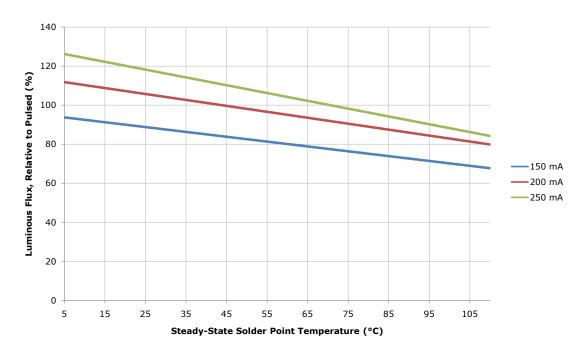
The following graph represents typical electrical characteristics of an individual string of XLamp MP-L EasyWhite LEDs.



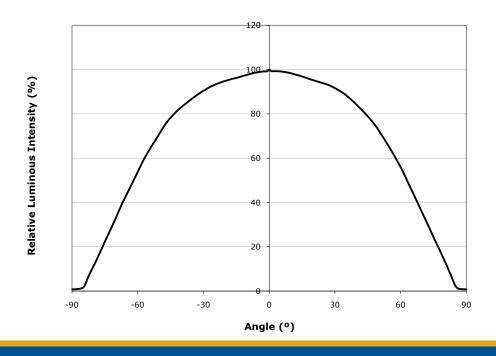


RELATIVE LUMINOUS FLUX VS CURRENT AND SOLDER POINT TEMPERATURE (STEADY-STATE CONDITIONS)

The data below is representative of the XLamp MP-L EasyWhite in steady-state operation with all strings driven equally at the current shown. The relative luminous flux is shown as a percentage of the light output under pulsed test conditions (t=20 ms, If=150 mA, Tsp=Tj=25 °C). The XLamp MP-L EasyWhite LED is binned under these pulsed test conditions.



TYPICAL SPATIAL DISTRIBUTION

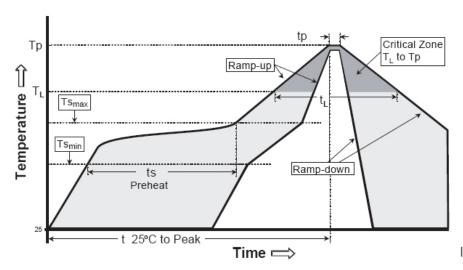




REFLOW SOLDERING CHARACTERISTICS

In testing, Cree has found XLamp MP-L EasyWhite LEDs to be compatible with JEDEC J-STD-020C, using the parameters listed below. As a general guideline, Cree recommends that users follow the recommended soldering profile provided by the manufacturer of solder paste used.

Note that this general guideline may not apply to all PCB designs and configurations of reflow soldering equipment.



IPC/JEDEC J-STD-020C

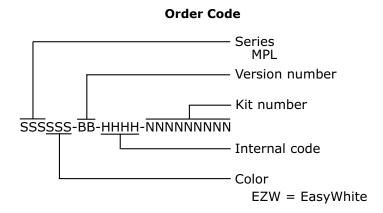
Profile Feature	Lead-Based Solder	Lead-Free Solder
Average Ramp-Up Rate (Ts _{max} to Tp)	3 °C/second max.	3 °C/second max.
Preheat: Temperature Min (Ts _{min})	100 °C	150 °C
Preheat: Temperature Max (Ts _{max})	150 °C	200 °C
Preheat: Time (ts _{min} to ts _{max})	60-120 seconds	60-180 seconds
Time Maintained Above: Temperature (T_L)	183 °C	217 °C
Time Maintained Above: Time (t _L)	60-150 seconds	60-150 seconds
Peak/Classification Temperature (Tp)	215 °C	260 °C
Time Within 5 °C of Actual Peak Temperature (tp)	10-30 seconds	20-40 seconds
Ramp-Down Rate	6 °C/second max.	6 °C/second max
Time 25 °C to Peak Temperature	6 minutes max.	8 minutes max.

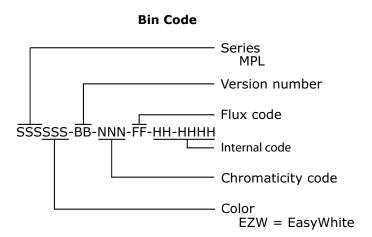
Note: All temperatures refer to the topside of the package, measured on the package body surface.



BIN AND ORDER-CODE FORMAT

Bin codes and order codes are configured in the following manner:







PERFORMANCE GROUPS - BRIGHTNESS

XLamp MP-L EasyWhite LEDs are tested for luminous flux and placed into one of the following luminous-flux groups:

Group Code	Min. Luminous Flux @ 150 mA per string (lm)	Max. Luminous Flux @ 150 mA per string (lm)
A0	600	700
В0	700	800
C0	800	900
D0	900	1000
E0	1000	1100
F0	1100	1200

PERFORMANCE GROUPS - CHROMATICITY

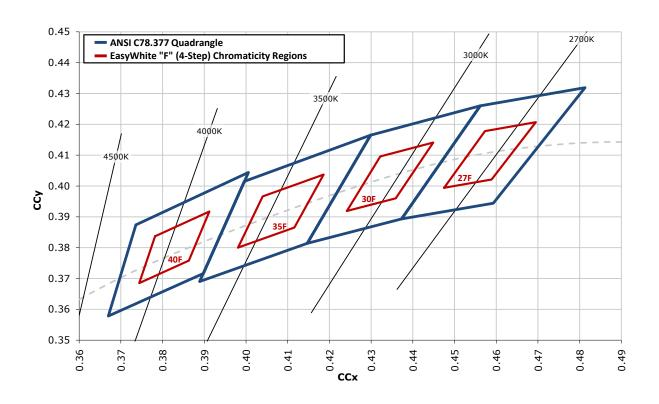
XLamp MP-L EasyWhite LEDs are tested for chromaticity and placed into one of the regions defined by the following bounding coordinates.

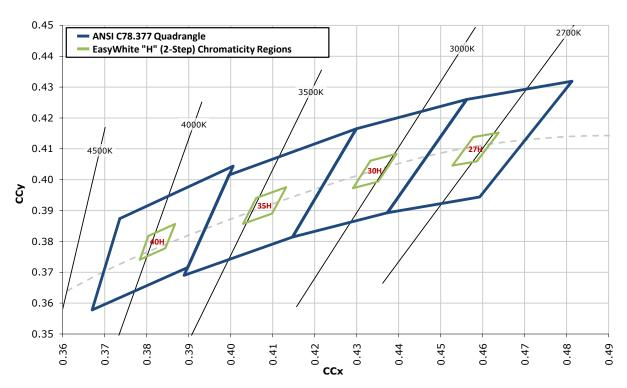
EasyWhite Color Temperatures – 4-Step				
Code	ССТ	х	у	
	4000 K	0.3744	0.3685	
40F		0.3782	0.3837	
401	4000 K	0.3912	0.3917	
		0.3863	0.3758	
		0.3981	0.3800	
35F	3500 K	0.4040	0.3966	
551		0.4186	0.4037	
		0.4116	0.3865	
		0.4242	0.3919	
30F	3000 K	0.4322	0.4096	
301	3000 K	0.4449	0.4141	
		0.4359	0.3960	
		0.4475	0.3994	
27F	27F 2700 K	0.4573	0.4178	
2/1		0.4695	0.4207	
		0.4589	0.4021	

EasyWhite Color Temperatures – 2-Step				
Code	ССТ	х	у	
	4000.17	0.3784	0.3741	
40H		0.3804	0.3818	
40H	4000 K	0.3867	0.3857	
		0.3844	0.3778	
		0.4030	0.3857	
35H	3500 K	0.4061	0.3941	
3311		0.4132	0.3976	
		0.4099	0.3890	
		0.4291	0.3973	
30H	3000 K	0.4333	0.4062	
3011	3000 K	0.4395	0.4084	
		0.4351	0.3994	
		0.4528	0.4046	
27H	27H 2700 K	0.4578	0.4138	
2/11		0.4638	0.4152	
		0.4586	0.4060	



CREE EASYWHITE COLOR TEMPERATURES PLOTTED ON THE 1931 CIE CURVE







STANDARD ORDER CODES AND BINS (MP-L EASYWHITE)

The following tables list standard kit numbers and performance bins. Kit numbers completely describe an order code's chromaticity regions and luminous flux range.

XLamp MP-L EasyWhite LED Standard Order Codes					
Min. Luminous Flux (lm) @ 150 mA*		Chromaticity Regions	Kit Number		
Group	Flux (lm)	Regions			
	E	asyWhite			
		27F	0000B027F		
		27H	0000B027H		
В0	700	30F	0000B030F		
ВО	700	30H	0000B030H		
		35F	0000B035F		
		35H	0000B035H		
		27F	0000C027F		
		27H	0000C027H		
	800	30F	0000C030F		
C0		30H	0000C030H		
		35F	0000C035F		
		35H	0000C035H		
D0	900	40F	0000D040F		
Du	900	40H	0000D040H		
E0	1000	40F	0000E040F		
ĘŪ	1000	40H	0000E040H		

For other flux and chromaticity combinations, contact Cree or an authorized distributor.

^{*} Cree XLamp MP-L EasyWhite order codes specify only a minimum flux bin and not a maximum. Cree may ship reels in flux bins higher than the minimum specified by the order code without advance notice. Shipments will always adhere to the chromaticity or DWL bin restrictions specified by the order code.



NOTES

Lumen Maintenance Projections

Cree now uses standardized IES LM-80-08 and TM-21-11 methods for collecting long-term data and extrapolating LED lumen maintenance. For information on the specific LM-80 data sets available for this LED, refer to the public LM-80 results document at www.cree.com/xlamp_app_notes/LM80_results.

Please read the XLamp Long-Term Lumen Maintenance application note at www.cree.com/xlamp_app_notes/XRE_lumen_maintenance for more details on Cree's lumen maintenance testing and forecasting. Please read the XLamp Thermal Management application note at www.cree.com/xlamp_app_notes/thermal_management for details on how thermal design, ambient temperature, and drive current affect the LED junction temperature.

Moisture Sensitivity

XLamp MP-L EasyWhite LEDs are shipped in sealed, moisture-barrier bags (MBB) designed for long shelf life. If XLamp MP-L EasyWhite LEDs are exposed to moist environments after opening the MBB packaging but before soldering, damage to the LED may occur during the soldering operation. The derating table at right defines the maximum exposure time (in days) for

T	Maximum Percent Relative Humidity						
Temp.	30%	40%	50%	60%	70%	80%	90%
35 °C	-	-	-	17	1	.5	.5
30 °C	-	-	-	28	1	1	1
25 °C	-	-	-	-	2	1	1
20 °C	-	-	-	-	2	1	1

an XLamp MP-L EasyWhite LED in the listed humidity and temperature conditions. LEDs with exposure time longer than the time specified below must be baked according to the baking conditions listed below.

Cree recommends keeping XLamp LEDs in their sealed moisture-barrier packaging until immediately prior to use. Cree also recommends returning any unused LEDS to the resealable moisture-barrier bag and closing the bag immediately after use.

Baking Conditions

It is not necessary to bake all XLamp MP-L EasyWhite LEDs. Only the LEDs that meet all of the following criteria must be baked:

- LEDs that have been removed from the original MBB packaging.
- 2. LEDs that have been exposed to a humid environment longer than listed in the Moisture Sensitivity section above.
- 3. LEDs that have not been soldered.

LEDs should be baked at 80 °C for 24 hours. LEDs may be baked on the original reels. Remove LEDs from MBB packaging before baking. Do not bake parts at temperatures higher than 80 °C. This baking operation resets the exposure time as defined in the Moisture Sensitivity section above.



Storage Conditions

XLamp MP-L EasyWhite LEDs that have been removed from the original MBB packaging but not soldered should be stored in one of the following ways:

- Store the parts in a rigid metal container with a tight-fitting lid. Verify that the storage temperature is <30 °C, and place fresh desiccant and an RH indicator in the container to verify that the RH is no greater than 60%.
- Store the parts in a dry, nitrogen-purged cabinet or container that actively maintains the temperature at <30° and the RH at no greater than 60%.
- For short-term store only: LEDs can be resealed in the original MBB bag soon after opening. Fresh desiccant may be needed. Use the included humidity indicator card to verify <60% RH.

If an environment of <60% RH is not available for storage, XLamp MP-L EasyWhite LEDs should be baked (described above) before reflow soldering.

RoHS Compliance

The levels of environmentally sensitive, persistent biologically toxic (PBT), persistent organic pollutants (POP), or otherwise restricted materials in this product are below the maximum concentration values (also referred to as the threshold limits) permitted for such substances, or are used in an exempted application, in accordance with EU Directive 2002/95/EC on the restriction of the use of certain hazardous substances in electrical and electronic equipment (RoHS), as amended through April 21, 2006.

UL Recognized Component

Level 4 enclosure consideration. The LED package or a portion thereof has been investigated as a fire and electrical enclosure per ANSI/UL 8750.

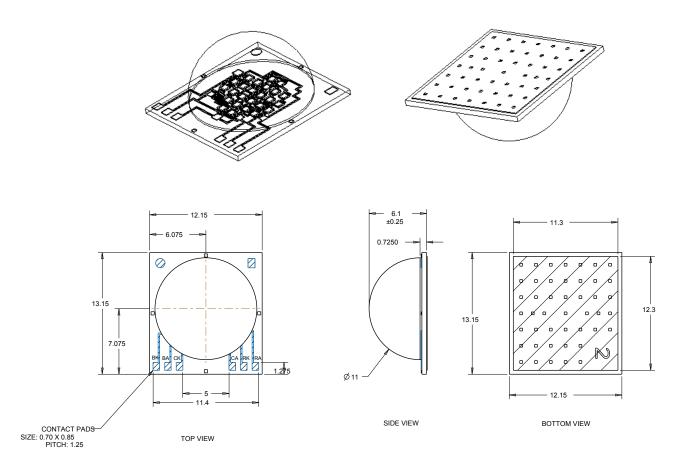
Vision Advisory Claim

WARNING. Do not look at exposed lamp in operation. Eye injury can result. For more information about LEDs and eye safety, please refer to the Cree LED Eye Safety application note at www.cree.com/xlamp_app_notes/led_eye_safety.

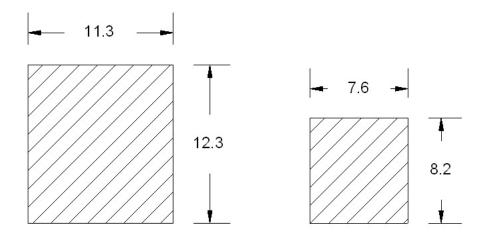


MECHANICAL DIMENSIONS

All measurements are ±.13 mm unless otherwise indicated.





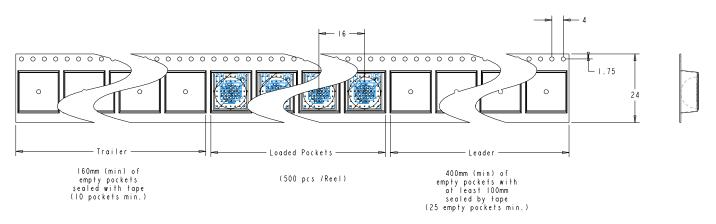


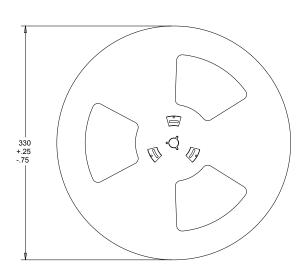


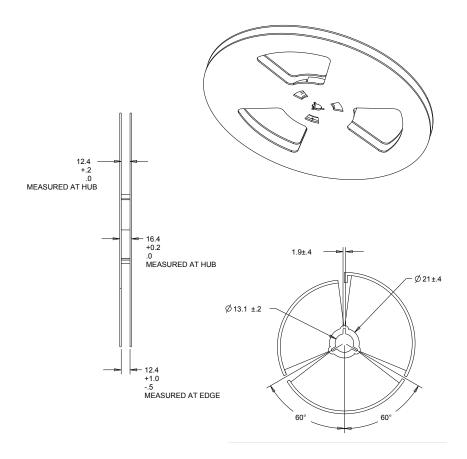
TAPE AND REEL

All Cree carrier tapes conform to EIA-481D, Automated Component Handling Systems Standard.

All dimensions in mm.



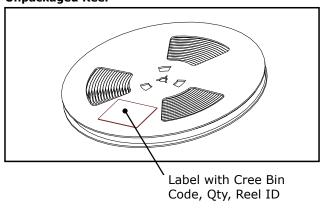




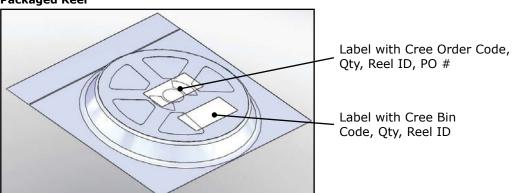


PACKAGING

Unpackaged Reel



Packaged Reel



Boxed Reel

