


Cree® XLamp® MT-G EasyWhite™ LEDs



PRODUCT DESCRIPTION

The XLamp MT-G EasyWhite LED maximizes lumen density, eliminates chromaticity binning, and enables luminaire and bulb manufacturers to deliver consistent color and high efficacy light output in a new, compact, multi-die package. XLamp MT-G EasyWhite LEDs can reduce LED-to-LED color variation to within a 2-step MacAdam ellipse, 94% smaller than the total area of the corresponding ANSI C78.377 color region.

The XLamp MT-G EasyWhite LED is the perfect choice for lighting applications where high luminous flux output is required from a single, small point source. Example applications include: LED retrofit bulbs, commercial/retail display spotlights, and other indoor general illumination applications.

FEATURES

- Cree EasyWhite color temperatures from 2700 K to 5000 K CCT
- Wide range of operating power up to 25 W
- 85 °C binning and characterization
- Two voltage options: 6 V, 36 V
- Low effective thermal resistance: 1.5 °C/W
- High lumen density
- Wide viewing angle: 120°
- 80 minimum CRI at 2700 K and 3000 K CCT
- 85 and 90 minimum CRI available in 2700 K and 3000 K CCT
- Electrically neutral thermal path
- RoHS- and REACh-compliant
- UL-recognized component (E349212)

APPLICATIONS

- MR, PAR and other directional retrofit bulbs
- Commercial/residential directional lighting
- · General illumination

TABLE OF CONTENTS

Product Characteristics 2
Flux Characteristics, Standard
Order Codes, Bins3
Relative Spectral Power
Distribution6
Relative Luminous Flux vs.
Junction Temperature6
Electrical Characteristics7
Relative Luminous Flux vs Current 8
Typical Spatial Distribution 9
Performance Groups – Brightness 9
Performance Groups –
Chromaticity10
Cree EasyWhite Color Temperatures
Plotted on the 1931 CIE Curve11
Bin and Order Code Format11
Standard Order Codes and Bins 12
Reflow Soldering Characteristics .13
Notes14
Mechanical Dimensions15
Tape and Reel16
Packaging17





PRODUCT CHARACTERISTICS

Characteristics	Unit	Minimum	Typical	Maximum
Viewing Angle (FWHM)	degrees		120	
ESD Classification (HBM per Mil-Std-883D)			Class 2	
Effective Thermal Resistance, Junction to Solder-point	°C/W		1.5	
LED Junction Temperatures	°C			150
DC Forward Current (6V)	mA		1100	4000
DC Forward Current (36V)	mA		185	700
Forward Voltage (6V, 1100 mA, 85 °C)	V		5.6	6.7
Forward Voltage (36V, 185 mA, 85 °C)	V		33.5	40.2
Temperature Coefficient of Voltage (6V)	mV/°C		-4.5	
Temperature Coefficient of Voltage (36V)	mV/°C		-27	
Reverse Voltage (6V)	V			-5
Reverse Current (6V, 36V)	mA			0.1



FLUX CHARACTERISTICS, STANDARD ORDER CODES, BINS, 6 VOLT MT-G (1100 mA, T = 85 °C)

The following table provides several base order codes for 6 Volt XLamp MT-G EasyWhite LEDs. For a complete description of the order-code nomenclature, please reference page 11 of this document.

Color	ССТ	Base Order Codes Min. Luminous Flux CCT @ 1100 mA		2.	2-Step Order Code		4-Step Order Code		
Color	Range	Group	Flux (lm) @ 85°C	Flux (lm) @ 25 °C*	Chromaticity Region		Chromaticity Region		
		Н0	560	642		MTGEZW-00-0000-0B00H050H		MTGEZW-00-0000-0B00H050F	
	5000 K	J0	600	688	50H	MTGEZW-00-0000-0B00J050H	50F	MTGEZW-00-0000-0B00J050F	
		K0	650	745		MTGEZW-00-0000-0B00K050H		MTGEZW-00-0000-0B00K050F	
		G0	520	596		MTGEZW-00-0000-0B00G040H		MTGEZW-00-0000-0B00G040F	
	4000 K	H0	560	642	40H	MTGEZW-00-0000-0B00H040H	40F	MTGEZW-00-0000-0B00H040F	
		J0	600	688		MTGEZW-00-0000-0B00J040H		MTGEZW-00-0000-0B00J040F	
Standard		F0	480	550		MTGEZW-00-0000-0B00F035H		MTGEZW-00-0000-0B00F035F	
CRI EasyWhite	3500 K	G0	520	596	35H	MTGEZW-00-0000-0B00G035H	35F	MTGEZW-00-0000-0B00G035F	
LasyWille		H0	560	642		MTGEZW-00-0000-0B00H035H		MTGEZW-00-0000-0B00H035F	
		F0	480	550		MTGEZW-00-0000-0B00F030H		MTGEZW-00-0000-0B00F030F	
	3000 K	G0	520	596	30H	MTGEZW-00-0000-0B00G030H	30F	MTGEZW-00-0000-0B00G030F	
		H0	560	642		MTGEZW-00-0000-0B00H030H		MTGEZW-00-0000-0B00H030F	
		E0	440	504		MTGEZW-00-0000-0B00E027H	27F	MTGEZW-00-0000-0B00E027F	
	2700 K	F0	480	550	27H	MTGEZW-00-0000-0B00F027H		MTGEZW-00-0000-0B00F027F	
		G0	520	596		MTGEZW-00-0000-0B00G027H		MTGEZW-00-0000-0B00G027F	

Notes:

- Cree maintains a tolerance of $\pm 7\%$ on flux and power measurements, ± 0.005 on chromaticity (CCx, CCy) measurements and ± 2 on CRI measurements.
- Minimum CRI for EasyWhite color temperatures 27F, 27H, 30F, 30H is 80. Minimum CRI for EasyWhite color temperatures 35F, 35H, 40F, 40H is 77.
- Typical CRI for EasyWhite color temperatures 35F, 35H, 40F, 40H is 80. Minimum CRI for EasyWhite color temperature 50F, 50H is 75.
- Flux values @ 25 °C are calculated and for reference only.



FLUX CHARACTERISTICS, STANDARD ORDER CODES, BINS, 36 VOLT MT-G (185 mA, T = 85 °C)

The following table provides several base order codes for 36 Volt XLamp MT-G EasyWhite LEDs. For a complete description of the order-code nomenclature, please reference page 11 of this document.

Color	Mir		Base Order Codes Min. Luminous Flux @ 185 mA		2.	2-Step Order Code		4-Step Order Code		
Color	Range	Group	Flux (lm) @ 85 °C	Flux (lm) @ 25 °C*	Chromaticity Region		Chromaticity Region			
		Н0	560	647		MTGEZW-00-0000-0N00H050H		MTGEZW-00-0000-0N00H050F		
	5000 K	J0	600	693	50H	MTGEZW-00-0000-0N00J050H	50F	MTGEZW-00-0000-0N00J050F		
		K0	650	751		MTGEZW-00-0000-0N00K050H		MTGEZW-00-0000-0N00K050F		
		G0	520	601		MTGEZW-00-0000-0N00G040H		MTGEZW-00-0000-0N00G040F		
	4000 K	H0	560	647	40H	MTGEZW-00-0000-0N00H040H	40F	MTGEZW-00-0000-0N00H040F		
		J0	600	693		MTGEZW-00-0000-0N00J040H		MTGEZW-00-0000-0N00J040F		
Standard		F0	480	555		MTGEZW-00-0000-0N00F035H	35F	MTGEZW-00-0000-0N00F035F		
CRI EasyWhite	3500 K	G0	520	601	35H	MTGEZW-00-0000-0N00G035H		MTGEZW-00-0000-0N00G035F		
Lasywille		H0	560	647		MTGEZW-00-0000-0N00H035H		MTGEZW-00-0000-0N00H035F		
		F0	480	555		MTGEZW-00-0000-0N00F030H		MTGEZW-00-0000-0N00F030F		
	3000 K	G0	520	601	30H	MTGEZW-00-0000-0N00G030H	30F	MTGEZW-00-0000-0N00G030F		
		H0	560	647		MTGEZW-00-0000-0N00H030H		MTGEZW-00-0000-0N00H030F		
		E0	440	508		MTGEZW-00-0000-0N00E027H	27F	MTGEZW-00-0000-0N00E027F		
	2700 K	F0	480	555	27H	MTGEZW-00-0000-0N00F027H		MTGEZW-00-0000-0N00F027F		
		G0	520	601		MTGEZW-00-0000-0N00G027H		MTGEZW-00-0000-0N00G027F		

FLUX CHARACTERISTICS, STANDARD ORDER CODES, BINS, 85 CRI, 6 VOLT MT-G $(1100 \text{ mA, T} = 85 ^{\circ}\text{C})$

Color	сст	Base Order Codes Min. Luminous Flux @ 1100 mA		2:	-Step Order Code	4.	-Step Order Code	
COIOI	Range	Group	Flux (lm) @ 85 °C	Flux (lm) @ 25 °C*	Chromaticity Region		Chromaticity Region	
		D0	400	458		MTGEZW-00-0000-0B0PD030H		MTGEZW-00-0000-0B0PD030F
	3000 K	E0	440	504	30H	MTGEZW-00-0000-0B0PE030H	30F	MTGEZW-00-0000-0B0PE030F
85 CRI EasyWhite		F0	480	550		MTGEZW-00-0000-0B0PF030H		MTGEZW-00-0000-0B0PF030F
	2700 K	D0	400	458	27H	MTGEZW-00-0000-0B0PD027H	27F	MTGEZW-00-0000-0B0PD027F
		E0	440	504	∠/∏	MTGEZW-00-0000-0B0PE027H		MTGEZW-00-0000-0B0PE027F

- Cree maintains a tolerance of $\pm 7\%$ on flux and power measurements, ± 0.005 on chromaticity (CCx, CCy) measurements and ± 2 on CRI measurements. Minimum CRI for EasyWhite color temperatures 27F, 27H, 30F, 30H is 80. Minimum CRI for EasyWhite color temperatures 35F, 35H, 40F, 40H is 77.
- Typical CRI for EasyWhite color temperatures 35F, 35H, 40F, 40H is 80.
- Minimum CRI for EasyWhite color temperature 50F, 50H is 75.
- Flux values @ 25 °C are calculated and for reference only.



FLUX CHARACTERISTICS, STANDARD ORDER CODES, BINS, 85 CRI, 36 VOLT MT-G (185 mA, T_1 = 85 °C)

Color	сст	Base Order Codes Min. Luminous Flux @ 185 mA		2	-Step Order Code	4.	-Step Order Code	
Coloi	Range G	Group		Flux (lm) @ 25 °C*	Chromaticity Region		Chromaticity Region	
		D0	400	462		MTGEZW-00-0000-0N0PD030H	30F	MTGEZW-00-0000-0N0PD030F
	3000 K	E0	440	508	30H	MTGEZW-00-0000-0N0PE030H		MTGEZW-00-0000-0N0PE030F
85 CRI EasyWhite		F0	480	555		MTGEZW-00-0000-0N0PF030H		MTGEZW-00-0000-0N0PF030F
·	2700 K	D0	400	462	27H	MTGEZW-00-0000-0N0PD027H	27F	MTGEZW-00-0000-0N0PD027F
		E0	440	508	2/П	MTGEZW-00-0000-0N0PE027H		MTGEZW-00-0000-0N0PE027F

FLUX CHARACTERISTICS, STANDARD ORDER CODES, BINS, 90 CRI, 6 VOLT MT-G (1100 mA, $T_1 = 85$ °C)

Color	сст	Min.				Flux	2-	-Step Order Code	4.	-Step Order Code
Color	Range	Range	Group	Flux (lm) @ 85 °C	Flux (lm) @ 25 °C*	Chromaticity Region		Chromaticity Region		
		C0	370	424		MTGEZW-00-0000-0B0UC030H		MTGEZW-00-0000-0B0UC030F		
	3000 K	D0	400	458	30H	MTGEZW-00-0000-0B0UD030H	30F	MTGEZW-00-0000-0B0UD030F		
90 CRI		E0	440	504		MTGEZW-00-0000-0B0UE030H		MTGEZW-00-0000-0B0UE030F		
EasyWhite		В0	340	390		MTGEZW-00-0000-0B0UB027H		MTGEZW-00-0000-0B0UB027F		
	2700 K	C0	C0 370 424 27H	MTGEZW-00-0000-0B0UC027H	27F	MTGEZW-00-0000-0B0UC027F				
		D0	400	458		MTGEZW-00-0000-0B0UD027H		MTGEZW-00-0000-0B0UD027F		

FLUX CHARACTERISTICS, STANDARD ORDER CODES, BINS, 90 CRI, 36 VOLT MT-G (185 mA, $T_1 = 85$ °C)

Color	CCT Range	Base Order Codes Min. Luminous Flux @ 185 mA		2.	-Step Order Code	4-	-Step Order Code	
Coloi		Group	Flux (lm) @ 85 °C	Flux (lm) @ 25 °C*	Chromaticity Region		Chromaticity Region	
		C0	370	428		MTGEZW-00-0000-0N0UC030H		MTGEZW-00-0000-0N0UC030F
	3000 K	D0	400	462	30H	MTGEZW-00-0000-0N0UD030H	30F	MTGEZW-00-0000-0N0UD030F
90 CRI		E0	440	508		MTGEZW-00-0000-0N0UE030H		MTGEZW-00-0000-0N0UE030F
EasyWhite		В0	340	393		MTGEZW-00-0000-0N0UB027H		MTGEZW-00-0000-0N0UB027F
	2700 K	C0	370	428	27H	MTGEZW-00-0000-0N0UC027H	27F	MTGEZW-00-0000-0N0UC027F
		D0	400	462		MTGEZW-00-0000-0N0UD027H		MTGEZW-00-0000-0N0UD027F

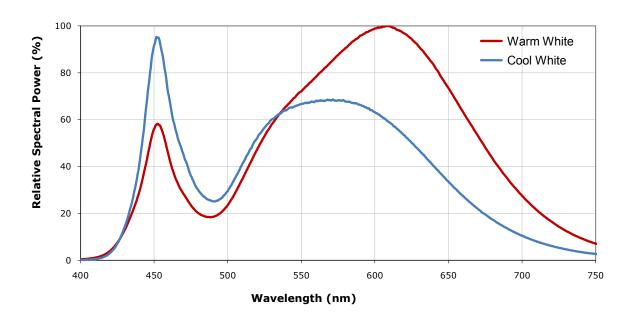
Notes:

- Cree maintains a tolerance of $\pm 7\%$ on flux and power measurements, ± 0.005 on chromaticity (CCx, CCy) measurements and ± 2 on CRI measurements.
- * Flux values @ 25 °C are calculated and for reference only.



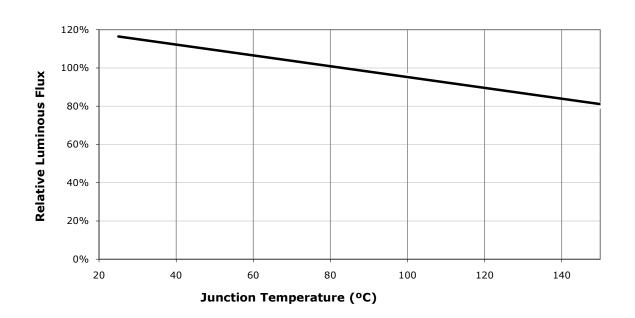
RELATIVE SPECTRAL POWER DISTRIBUTION (6V, 1100 mA; 36V, 185 mA; T,= 85 °C)

The following graph represents typical spectral output of the XLamp MT-G EasyWhite LED.



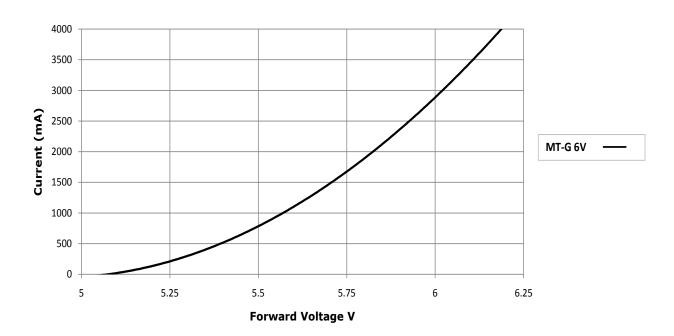
RELATIVE LUMINOUS FLUX VS. JUNCTION TEMPERATURE (6V, 1100 mA; 36V, 185 mA)

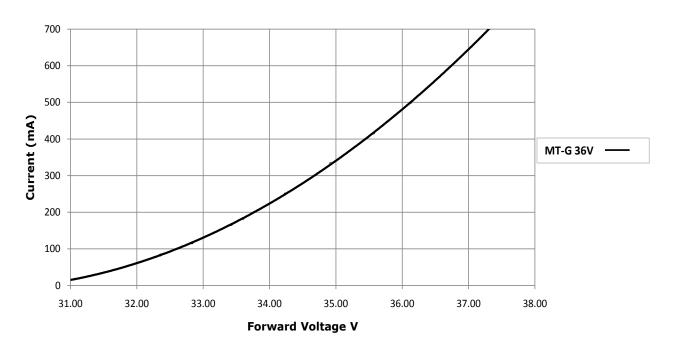
The following graph represents typical performance of the XLamp MT-G EasyWhite LED.





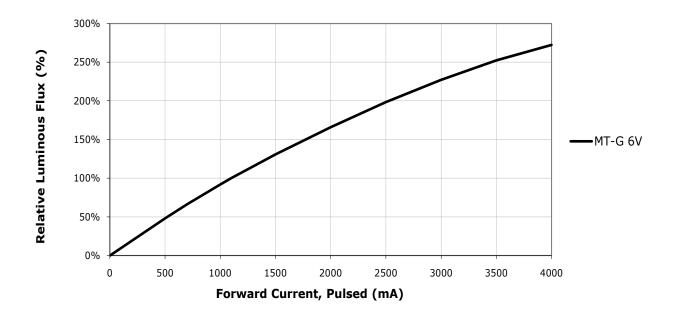
ELECTRICAL CHARACTERISTICS (T₁ = 85 °C)

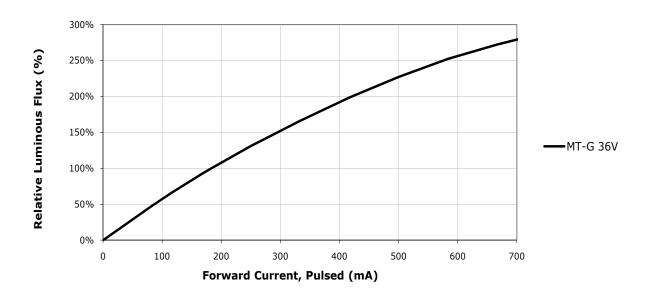






RELATIVE LUMINOUS FLUX VS CURRENT (T₁ = 85 °C)

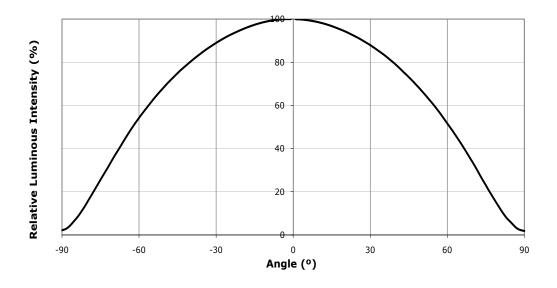






TYPICAL SPATIAL DISTRIBUTION

The following graph represents typical performance of the XLamp MT-G EasyWhite LED.



PERFORMANCE GROUPS - BRIGHTNESS (T₁ = 85 °C)

XLamp MT-G EasyWhite LEDs are tested for luminosity and placed into one of the following bins.

Group Code	Min. Luminous Flux @ 1100 mA, 6V; @185 mA, 36V	Max. Luminous Flux @ 1100 mA, 6V; @185 mA, 36V
A0	310	340
В0	340	370
C0	370	400
D0	400	440
E0	440	480
F0	480	520
G0	520	560
H0	560	600
J0	600	650
K0	650	700



PERFORMANCE GROUPS - CHROMATICITY (T_j = 85 °C)

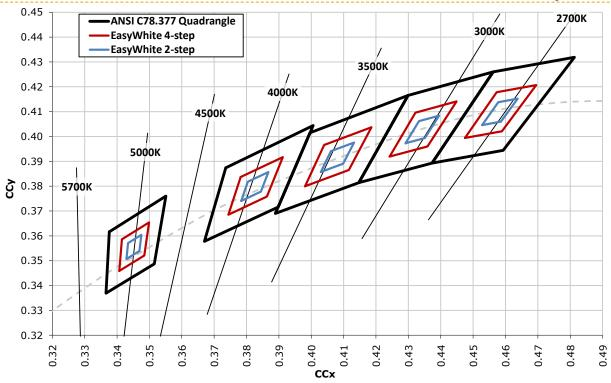
XLamp MT-G EasyWhite LEDs are tested for chromaticity and placed into one of the regions defined by the following bounding coordinates.

EasyWhi	te Color Ter	nperatures	- 4-Step
Code	ССТ	х	у
		0.3407	0.3459
50F	5000K	0.3415	0.3586
307	SUUUK	0.3499	0.3654
		0.3484	0.3521
		0.3744	0.3685
40F	4000K	0.3782	0.3837
407	4000K	0.3912	0.3917
		0.3863	0.3758
	3500K	0.3981	0.3800
35F		0.4040	0.3966
335	3500K	0.4186	0.4037
		0.4116	0.3865
		0.4242	0.3919
30F	3000K	0.4322	0.4096
30F	3000K	0.4449	0.4141
		0.4359	0.3960
		0.4475	0.3994
27F	2700K	0.4573	0.4178
2/F	2700K	0.4695	0.4207
		0.4586	0.4060

EasyWhi	te Color Ter	mperatures	- 2-Step
Code	ССТ	х	У
		0.3429	0.3507
50H	5000K	0.3434	0.3571
эип	SUUUK	0.3475	0.3604
		0.3469	0.3539
		0.3784	0.3741
40H	4000K	0.3804	0.3818
40H	4000K	0.3867	0.3857
		0.3844	0.3778
		0.4030	0.3857
35H	3500K	0.4061	0.3941
3311	3300K	0.4132	0.3976
		0.4099	0.3890
		0.4291	0.3973
30H	3000K	0.4333	0.4062
3011	3000K	0.4395	0.4084
		0.4351	0.3994
		0.4528	0.4046
27H	27001/	0.4578	0.4138
2/Π	2700K	0.4638	0.4152
		0.4586	0.4060



CREE EASYWHITE COLOR TEMPERATURES PLOTTED ON THE 1931 CIE CURVE (T₁ = 85 °C)



BIN AND ORDER CODE FORMAT

Bin codes and order codes are configured as follows:

Order Code

Series MTG = MT-G- Internal code - Internal code **CRI** Specification $U = 90 \min CRI$ P = 85 min CRI0 = standard CRI SSSCCC-BB-HHHH-NNNRNNNNN Kit code - Vf class: B0 = 6-V class N0 = 36-V class Reel size 0 = 500 (standard) 1 = 100 (nonstandard) Color EZW = EasyWhite

MTG = MT-G Internal code Flux bin CRI Specification U = 90 min CRI P = 85 min CRI H = 80 min CRI E = 77 min CRI D = 75 min CRI D = 75 min CRI Internal Code Vf class:

- Series

B0 = 6-V class

- Chromaticity bin

Color

N0 = 36-V class

Bin Code



STANDARD ORDER CODES AND BINS (XLAMP MT-G EASYWHITE)

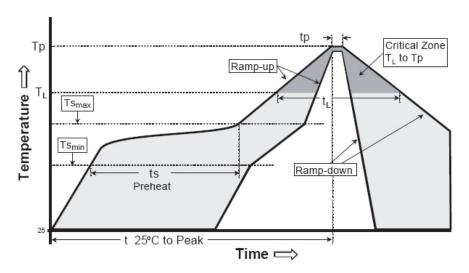
XLamp MT-G EasyWhite LED Standard Order Codes					
@ Tj=85 °C,	ous Flux (lm) , 6V, 1100 mA , 36V, 185 mA Flux (lm)	Chromaticity Regions	6V Order Code	36V Order Code	
Стопр	Tiux (iiii)		EasyWhite		
		27F	MTGEZW-00-0000-0B00D027F	MTGEZW-00-0000-0N00D027F	
D0	400	27H	MTGEZW-00-0000-0B00D027H	MTGEZW-00-0000-0N00D027H	
		27F	MTGEZW-00-0000-0B00E027F	MTGEZW-00-0000-0N00E027F	
		27H	MTGEZW-00-0000-0B00E027H	MTGEZW-00-0000-0N00E027H	
		30F	MTGEZW-00-0000-0B00E030F	MTGEZW-00-0000-0N00E030F	
E0	440	30H	MTGEZW-00-0000-0B00E030H	MTGEZW-00-0000-0N00E030H	
		35F	MTGEZW-00-0000-0B00E035F	MTGEZW-00-0000-0N00E035F	
		35H	MTGEZW-00-0000-0B00E035H	MTGEZW-00-0000-0N00E035H	
		27F	MTGEZW-00-0000-0B00F027F	MTGEZW-00-0000-0N00F027F	
		27H	MTGEZW-00-0000-0B00F027H	MTGEZW-00-0000-0N00F027H	
		30F	MTGEZW-00-0000-0B00F030F	MTGEZW-00-0000-0N00F030F	
		30H	MTGEZW-00-0000-0B00F030H	MTGEZW-00-0000-0N00F030H	
F0	480	35F	MTGEZW-00-0000-0B00F035F	MTGEZW-00-0000-0N00F035F	
		35H	MTGEZW-00-0000-0B00F035H	MTGEZW-00-0000-0N00F035H	
		40F	MTGEZW-00-0000-0B00F040F	MTGEZW-00-0000-0N00F040F	
		40H	MTGEZW-00-0000-0B00F040H	MTGEZW-00-0000-0N00F040H	
		27F	MTGEZW-00-0000-0B00G027F	MTGEZW-00-0000-0N00G027F	
		27H	MTGEZW-00-0000-0B00G027H	MTGEZW-00-0000-0N00G027H	
		30F	MTGEZW-00-0000-0B00G030F	MTGEZW-00-0000-0N00G030F	
		30H	MTGEZW-00-0000-0B00G030H	MTGEZW-00-0000-0N00G030H	
G0	520	35F	MTGEZW-00-0000-0B00G035F	MTGEZW-00-0000-0N00G035F	
		35H	MTGEZW-00-0000-0B00G035H	MTGEZW-00-0000-0N00G035H	
		40F	MTGEZW-00-0000-0B00G040F	MTGEZW-00-0000-0N00G040F	
		40H	MTGEZW-00-0000-0B00G040H	MTGEZW-00-0000-0N00G040H	
		30F	MTGEZW-00-0000-0B00H030F	MTGEZW-00-0000-0N00H030F	
		30H	MTGEZW-00-0000-0B00H030H	MTGEZW-00-0000-0N00H030H	
		35F	MTGEZW-00-0000-0B00H035F	MTGEZW-00-0000-0N00H035F	
	F.C.0	35H	MTGEZW-00-0000-0B00H035H	MTGEZW-00-0000-0N00H035H	
H0	560	40F	MTGEZW-00-0000-0B00H040F	MTGEZW-00-0000-0N00H040F	
		40H	MTGEZW-00-0000-0B00H040H	MTGEZW-00-0000-0N00H040H	
		50F	MTGEZW-00-0000-0B00H050F	MTGEZW-00-0000-0N00H050F	
		50H	MTGEZW-00-0000-0B00H050H	MTGEZW-00-0000-0N00H050H	
		40F	MTGEZW-00-0000-0B00J040F	MTGEZW-00-0000-0N00J040F	
10	600	40H	MTGEZW-00-0000-0B00J040H	MTGEZW-00-0000-0N00J040H	
30	600	50F	MTGEZW-00-0000-0B00J050F	MTGEZW-00-0000-0N00J050F	
		50H	MTGEZW-00-0000-0B00J050H	MTGEZW-00-0000-0N00J050H	
I/O	650	50F	MTGEZW-00-0000-0B00K050F	MTGEZW-00-0000-0N00K050F	
K0	650	50H	MTGEZW-00-0000-0B00K050H	MTGEZW-00-0000-0N00K040H	



REFLOW SOLDERING CHARACTERISTICS

In testing, Cree has found XLamp MT-G EasyWhite LEDs to be compatible with JEDEC J-STD-020C, using the parameters listed below. As a general guideline, Cree recommends that users follow the recommended soldering profile provided by the manufacturer of solder paste used.

Note that this general guideline may not apply to all PCB designs and configurations of reflow soldering equipment.



Profile Feature	Lead-Based Solder	Lead-Free Solder
Average Ramp-Up Rate (Ts _{max} to Tp)	3 °C/second max.	3 °C/second max.
Preheat: Temperature Min (Ts _{min})	100 °C	150 °C
Preheat: Temperature Max (Ts _{max})	150 °C	200 °C
Preheat: Time (ts _{min} to ts _{max})	60-120 seconds	60-180 seconds
Time Maintained Above: Temperature (T _L)	183 °C	217 °C
Time Maintained Above: Time (t _L)	60-150 seconds	60-150 seconds
Peak/Classification Temperature (Tp)	215 °C	260 °C
Time Within 5 °C of Actual Peak Temperature (tp)	10-30 seconds	20-40 seconds
Ramp-Down Rate	6 °C/second max.	6 °C/second max.
Time 25 °C to Peak Temperature	6 minutes max.	8 minutes max.

Note: All temperatures refer to the topside of the package, measured on the package body surface.



NOTES

Lumen Maintenance Projections

Cree now uses standardized IES LM-80-08 and TM-21-11 methods for collecting long-term data and extrapolating LED lumen maintenance. For information on the specific LM-80 data sets available for this LED, refer to the public LM-80 results document at www.cree.com/xlamp_app_notes/LM80_results.

Moisture Sensitivity

In testing, Cree has found XLamp MT-G EasyWhite LEDs to have unlimited floor life in conditions \leq 30 °C/85% relative humidity (RH). Moisture testing included a 168-hour soak at 85 °C/85% RH followed by 3 reflow cycles, with visual and electrical inspections at each stage.

Cree recommends keeping XLamp LEDs in their sealed moisture-barrier packaging until immediately prior to use. Cree also recommends returning any unused LEDS to the resealable moisture-barrier bag and closing the bag immediately after use.

RoHS Compliance

The levels of environmentally sensitive, persistent biologically toxic (PBT), persistent organic pollutants (POP), or otherwise restricted materials in this product are below the maximum concentration values (also referred to as the threshold limits) permitted for such substances, or are used in an exempted application, in accordance with EU Directive 2002/95/EC on the restriction of the use of certain hazardous substances in electrical and electronic equipment (RoHS), as amended through April 21, 2006.

UL Recognized Component

Level 4 enclosure consideration. The LED package or a portion thereof has been investigated as a fire and electrical enclosure per ANSI/UL 8750.


Vision Advisory Claim

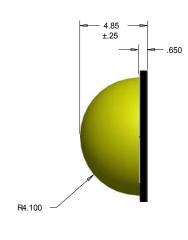
WARNING. Do not look at exposed LED lamps in operation. Eye injury can result. For more information about LEDs and eye safety, please refer to the Cree LED Eye Safety Application Note (www.cree.com/xlamp_app_notes/led_eye_safety).

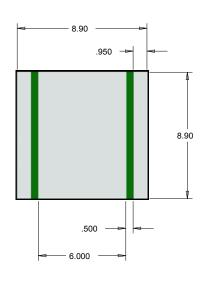


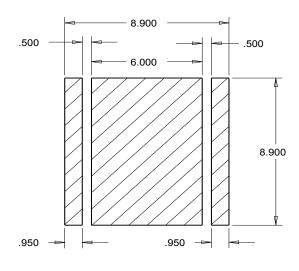
MECHANICAL DIMENSIONS

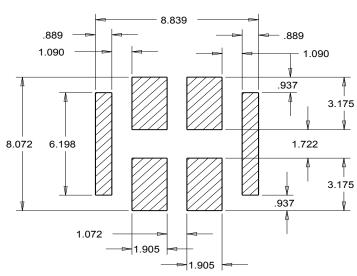
All measurements are $\pm .13$ mm unless otherwise indicated.











RECOMMENDED PC BOARD SOLDER PAD

RECOMMENDED STENCIL PATTERN



TAPE AND REEL

All Cree carrier tapes conform to EIA-481D, Automated Component Handling Systems Standard.

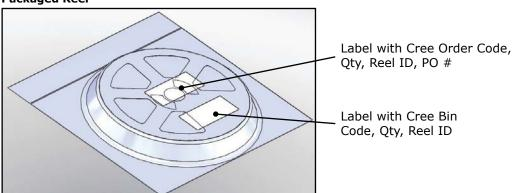
All dimensions in mm. User Feed Direction 1.75 ±.10 12±.1 START CATHODE SIDE - 5.25 0000 +.3 -.0 9.4 ANODE SIDE Trailer 160mm (min) of Loaded Pockets (500 Lamps) empty pockets sealed with tape (15 pockets min.) Leader 400mm (min) of empty pockets sealed with tape (35 pockets min.) 12.4 +.2 MEASURED AT HUB 330 +.25 -.75 +0.2 1.9±.4 MEASURED AT HUB Ø21±.4 Ø 13.1 ±.2 12.4 +1.0 MEASURED AT EDGE 60° 60°



PACKAGING

Label with Cree Bin Code, Qty, Reel ID

Packaged Reel



Boxed Reel

