# RENESAS

# HA17L431/HA17L431A Series

Shunt Regulator

R03DS0089EJ0700 Rev.7.00 Jan 10, 2014

## Description

The HA17L431 series and the HA17L431A series are temperature-compensated variable shunt regulators. These ICs can operate at about half voltage in comparison with HA17431 series. They can be replaced for simple Zener diode and they can also be used for switching power supply secondary-side error amplification circuit.

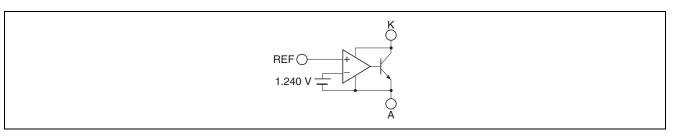
## Features

• On-chip high-precision reference voltage source : 1.240 V  $\pm$  1.0% at Ta = 25°C (HA17L431A)

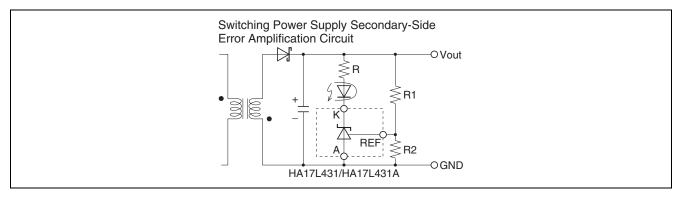
: 1.240 V  $\pm$  1.5% at Ta = 25°C (HA17L431)

- Small reference voltage temperature coefficient: 30 ppm/°C Typ
- Maximum cathode voltage: 16 V
- Maximum cathode current: 50 mA
- Minimum cathode current: 200 µA Typ
- Operating temperature range: -20 to +85°C

#### **Block Diagram**



#### **Application Circuit Example**

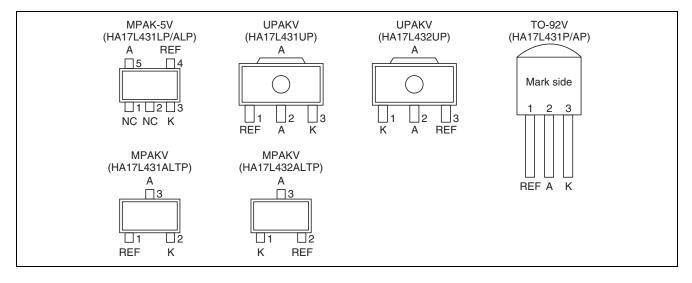




#### **Product Lineup**

		Reference vo	Itage (at 25°C)		
l II	tem	Normal Version ±1.5% 1.222V to 1.258V to 1.240V	A Version ±1.0% 1.227V to 1.253V to 1.240V	Package Code (Previous Code)	Operating Temperature Range
Industrial use	HA17L431LP	0		PLSP0005ZB-A (MPAK-5V)	–20 to +85°C
	HA17L431ALP		0		
	HA17L431P	0		PRSS0003DA-A (TO-92V)	
	HA17L431AP		0		
	HA17L431UP	0		PLZZ0004CA-A (UPAKV)	
	HA17L432UP	0			
	HA17L431ALTP		0	PLSP0003ZB-A (MPAKV)	
	HA17L432ALTP		0		

#### **Pin Arrangement**



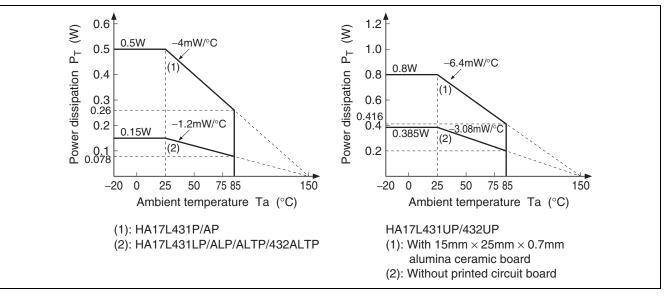


## **Absolute Maximum Ratings**

						(Ta =	= 25°C)
		Rated Value					
		HA17L431LP/	HA17L431P/	HA17L431UP/	HA17L431ALTP/		
ltem	Symbol	HA17L431ALP	HA17L431AP	HA17L432UP	HA17L432ALTP	Unit	Note
Cathode voltage	V <sub>KA</sub>	16	16	16	16	V	1
Continuous cathode current	I <sub>K</sub>	-30 to +50	-30 to +50	-30 to +50	-30 to +50	mA	
Reference input current	Iref	-0.05 to +5	-0.05 to +5	-0.05 to +5	-0.05 to +5	mA	
Power dissipation	PT	150	500	800	150	mW	2
Operating temperature	Topr	-20 to +85	-20 to +85	-20 to +85	-20 to +85	°C	
Storage temperature	Tstg	-55 to +150	-55 to +150	-55 to +150	–55 to +150	°C	

Notes: 1. The anode pin is used as the reference for voltage values.

2. These values apply when Ta  $\leq$  25°C. If Ta  $\geq$  25°C, derate by below figure.

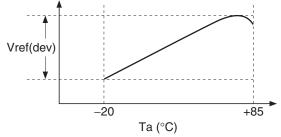




## **Electrical Characteristics**

						(Ta = 25°	C, $I_{K} = 10 \text{ mA}$ )
Item	Symbol	Min	Тур	Max	Unit	Test Condition	Remark
Reference voltage	Vref	1.222	1.240	1.258	V	V <sub>KA</sub> = Vref	HA17L431
		1.227	1.240	1.253			HA17L431A
Reference voltage deviation	Vref(dev)		5	_	mV	$V_{KA} = Vref,$ Ta = -20°C to +85°C	*1
Reference voltage temperature coefficient	∆Vref/∆Ta		±30	—	ppm/°C	V <sub>KA</sub> = Vref, 0°C to 50°C gradient	
Reference voltage regulation	$\Delta V ref / \Delta V_{KA}$		1.0	2.0	mV/V	$V_{KA} = Vref to 16V$	
Reference input current	Iref		2	6	μΑ	R1 = 10 kΩ, R2 = ∞	
Reference current temperature deviation	Iref(dev)		0.5		μA	R1 = 10 kΩ, R2 = ∞, Ta = −20°C to +85°C	
Minimum cathode current	Imin		0.2	1.0	mA	V <sub>KA</sub> = Vref	*2
Off cathode current	loff		0.001	1.0	μΑ	$V_{KA} = 16 V$ , $Vref = 0 V$	
Dynamic impedance	Z <sub>KA</sub>		0.2	0.5	Ω	$V_{KA} = Vref,$ I <sub>K</sub> = 1 mA to 50 mA	

Notes: 1.  $Vref(dev) = (Vref maximum value at Ta = -20^{\circ}C to +85^{\circ}C) - (Vref minimum value at Ta = -20^{\circ}C to +85^{\circ}C)$ 

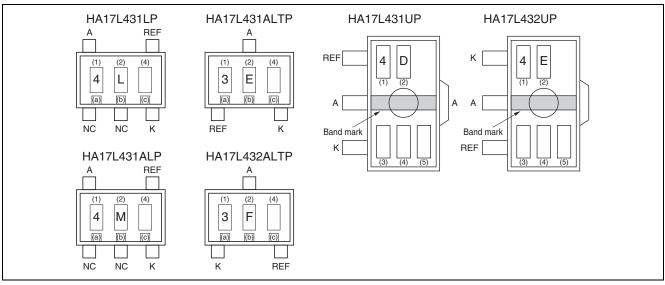


2. Definition of minimum cathode current. Imin is the cathode current value at which Vref =  $Vref_{(lk = 10 mA)} - 15 mV$ .



#### MPAK-5V(5-pin), MPAKV(3-pin) and UPAKV Marking Patterns

The marking patterns shown below are used on MPAK-5V, MPAKV and UPAKV products. Note that the product code and mark pattern are different. The pattern is laser-printed.



Notes: 1. Boxes (1) to (5) in the figures show the position of the letters or numerals, and are not actually marked on the package.

2. The letters (1) and (2) show the product specific mark pattern.

Product	(1)	(2)
HA17L431LP	4	L
HA17L431ALP	4	М
HA17L431ALTP	3	E
HA17L432ALTP	3	F
HA17L431UP	4	D
HA17L432UP	4	E

- 3. The letter (3) shows the production year code (the last digit of the year) for UPAKV products.
- 4. The bars (a), (b) and (c) show a production year code for MPAK-5V and MPAKV products as shown below. After 2010 the code is repeated every 8 years.

Year	2002	2003	2004	2005	2006	2007	2008	2009
(a)	None	None	None	Bar	Bar	Bar	Bar	None
(b)	None	Bar	Bar	None	None	Bar	Bar	None
(c)	Bar	None	Bar	None	Bar	None	Bar	None

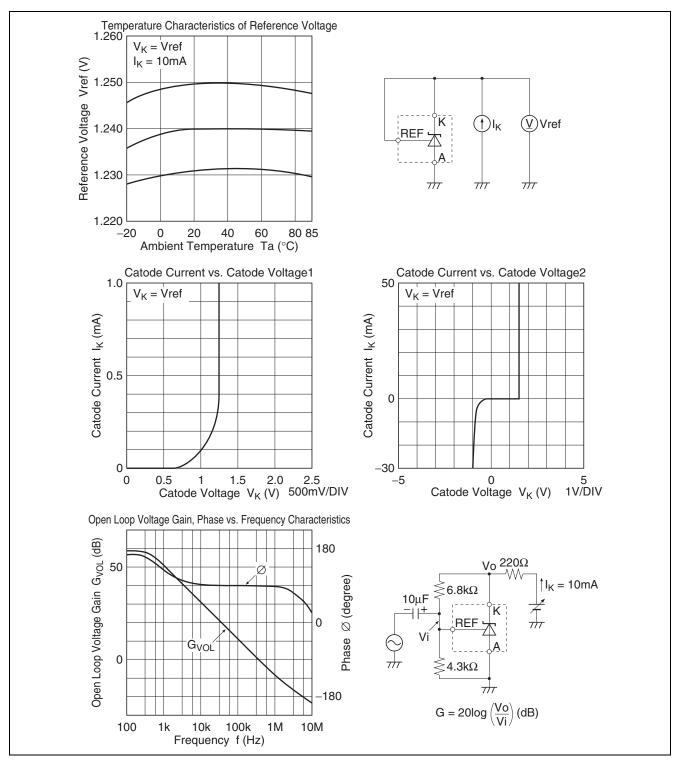
5. The letter (4) shows the production month code (see table below).

Production month	Jan.	Feb.	Mar.	Apr.	May.	Jun.	Jul.	Aug.	Sep.	Oct.	Nov.	Dec.
Marked code	А	В	С	D	E	F	G	Н	J	К	L	М

6. The letter (5) shows manufacturing code. For UPAKV products.



#### **Characteristic Curves**



#### Noise Recovery Characteristics of HA17L431A and HA17L431

The HA17L431A bettered  $V_{KA}$  and Vref recovery time against the HA17L431 when it was inputted noise.

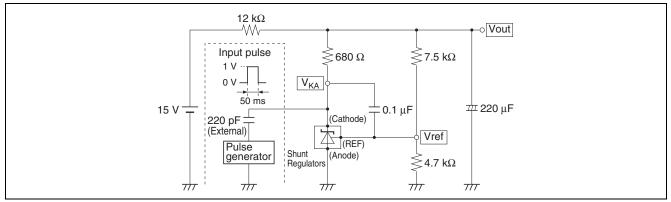


Figure 1 Noise Response Characteristics Measurement Circuit

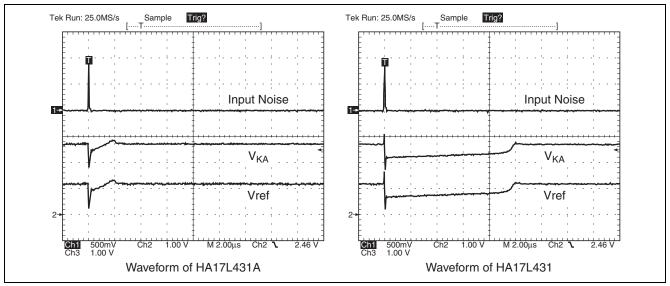
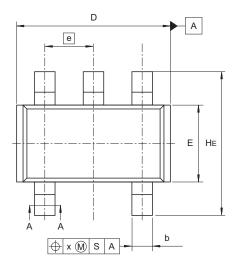


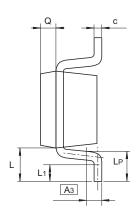
Figure 2 Noise Recovery Characteristics

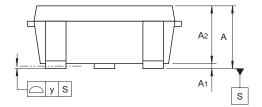


## Package Dimensions

JEITA Package Code	RENESAS Code	Previous Code	MASS (Typ) [g]
SC-74A	PLSP0005ZB-A	MPAK-5 / MPAK-5V	0.015







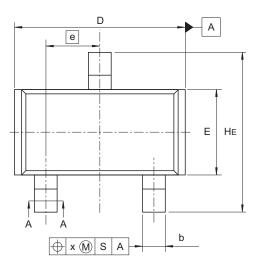


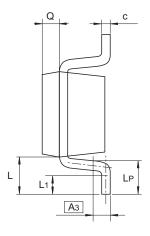
Reference	Dimensi	ons in mi	llimeters
Symbol	Min	Nom	Max
Α	1.0		1.4
A <sub>1</sub>	0		0.1
A <sub>2</sub>	1.0	1.1	1.3
A <sub>3</sub>		0.25	—
b	0.35	0.4	0.5
С	0.11	0.16	0.26
D	2.8	2.95	3.1
E	1.5	1.6	1.8
е		0.95	
HE	2.5	2.8	3.0
L	0.3		0.7
L <sub>1</sub>	0.1		0.5
LP	0.2		0.6
Х			0.05
У			0.05
Q		0.3	

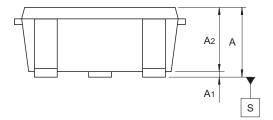
© 2013 Renesas Electronics Corporation. All rights reserved.



JEITA Package Code	RENESAS Code	Previous Code	MASS (Typ) [g]
SC-59A	PLSP0003ZB-A	MPAK(T) / MPAK(T)V	0.011







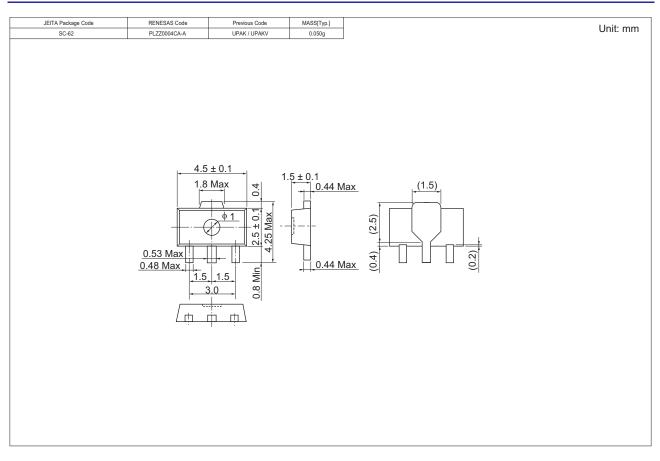


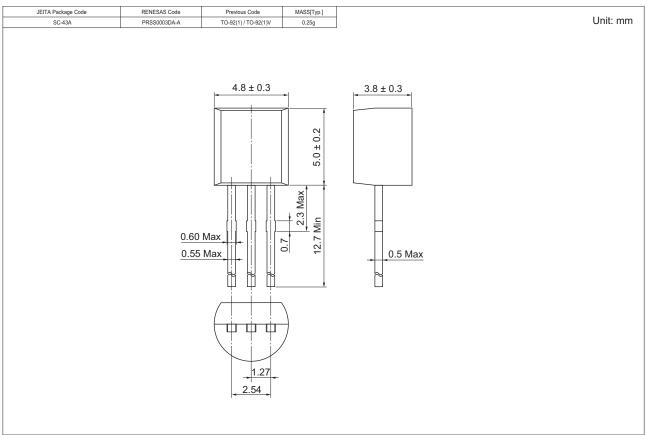
Reference	Dimensi	ons in mi	llimeters
Symbol	Min	Nom	Max
А	1.0		1.3
A <sub>1</sub>	0		0.1
A <sub>2</sub>	1.0	1.1	1.2
A <sub>3</sub>	—	0.25	
b	0.35	0.4	0.5
С	0.1	0.16	0.26
D	2.7	—	3.1
E	1.35	1.5	1.65
е		0.95	
HE	2.2	2.8	3.0
L	0.35		0.75
L <sub>1</sub>	0.15		0.55
LP	0.25		0.65
Х			0.05
Q		0.3	

© 2013 Renesas Electronics Corporation. All rights reserved.



#### HA17L431/HA17L431A Series







#### Notice

- Descriptions of circuits, software and other related information in this document are provided only to illustrate the operation of semiconductor products and application examples. You are fully responsible for the incorporation of these circuits, software, and information in the design of your equipment. Renesas Electronics assumes no responsibility for any losses incurred by you or third parties arising from the use of these circuits, software, or information.
- Renesas Electronics has used reasonable care in preparing the information included in this document, but Renesas Electronics does not warrant that such information is error free. Renesas Electronics assumes no liability whatsoever for any damages incurred by you resulting from errors in or omissions from the information included herein.
- 3. Renesas Electronics does not assume any liability for infringement of patents, copyrights, or other intellectual property rights of third parties by or arising from the use of Renesas Electronics products or
- technical information described in this document. No license, express, implied or otherwise, is granted hereby under any patents, copyrights or other intellectual property rights of Renesas Electronics or others.
- 4. You should not alter, modify, copy, or otherwise misappropriate any Renesas Electronics product, whether in whole or in part. Renesas Electronics assumes no responsibility for any losses incurred by you or third parties arising from such alteration, modification, copy or otherwise misappropriation of Renesas Electronics product.
- 5. Renesas Electronics products are classified according to the following two quality grades: "Standard" and "High Quality". The recommended applications for each Renesas Electronics product depends on the product's quality grade, as indicated below.

"Standard": Computers; office equipment; communications equipment; test and measurement equipment; audio and visual equipment; home electronic appliances; machine tools; personal electronic equipment; and industrial robots etc.

"High Quality": Transportation equipment (automobiles, trains, ships, etc.); traffic control systems; anti-disaster systems; anti-crime systems; and safety equipment etc.

Renesas Electronics products are neither intended nor authorized for use in products or systems that may pose a direct threat to human life or bodily injury (artificial life support devices or systems, surgical implantations etc.), or may cause serious property damages (nuclear reactor control systems, military equipment etc.). You must check the quality grade of each Renesas Electronics product before using it in a particular application. You may not use any Renesas Electronics product for any application for which it is not intended. Renesas Electronics may way liable for any damages or losses incurred by you or third parties arising from the use of any Renesas Electronics product for which the product is not intended by Renesas Electronics.

- 6. You should use the Renesas Electronics products described in this document within the range specified by Renesas Electronics, especially with respect to the maximum rating, operating supply voltage range, movement power voltage range, heat radiation characteristics, installation and other product characteristics. Renesas Electronics shall have no liability for malfunctions or damages arising out of the use of Renesas Electronics products beyond such specified ranges.
- 7. Although Renesas Electronics endeavors to improve the quality and reliability of its products, semiconductor products have specific characteristics such as the occurrence of failure at a certain rate and malfunctions under certain use conditions. Further, Renesas Electronics products are not subject to radiation resistance design. Please be sure to implement safety measures to guard them against the possibility of physical injury, and injury or damage caused by fire in the event of the failure of a Renesas Electronics product, such as safety design for hardware and software including but not limited to redundancy, fire control and malfunction prevention, appropriate treatment for aging degradation or any other appropriate measures. Because the evaluation of microcomputer software alone is very difficult, please evaluate the safety of the final products or systems manufactured by you.
- 8. Please contact a Renesas Electronics sales office for details as to environmental matters such as the environmental compatibility of each Renesas Electronics product. Please use Renesas Electronics products in compliance with all applicable laws and regulations that regulate the inclusion or use of controlled substances, including without limitation, the EU RoHS Directive. Renesas Electronics assumes no liability for damages or losses occurring as a result of your noncompliance with applicable laws and regulations.
- 9. Renesas Electronics products and technology may not be used for or incorporated into any products or systems whose manufacture, use, or sale is prohibited under any applicable domestic or foreign laws or regulations. You should not use Renesas Electronics products or technology described in this document for any purpose relating to military applications or use by the military, including but not limited to the development of weapons of mass destruction. When exporting the Renesas Electronics products or technology described in this document, you should comply with the applicable export control laws and regulations.
- 10. It is the responsibility of the buyer or distributor of Renesas Electronics products, who distributes, disposes of, or otherwise places the product with a third party, to notify such third party in advance of the contents and conditions set forth in this document, Renesas Electronics assumes no responsibility for any losses incurred by you or third parties as a result of unauthorized use of Renesas Electronics products.
- 11. This document may not be reproduced or duplicated in any form, in whole or in part, without prior written consent of Renesas Electronics.
- 12. Please contact a Renesas Electronics sales office if you have any questions regarding the information contained in this document or Renesas Electronics products, or if you have any other inquiries.
- (Note 1) "Renesas Electronics" as used in this document means Renesas Electronics Corporation and also includes its majority-owned subsidiaries
- (Note 2) "Renesas Electronics product(s)" means any product developed or manufactured by or for Renesas Electronics.



#### SALES OFFICES

Refer to "http://www.renesas.com/" for the latest and detailed information

#### **Renesas Electronics Corporation**

http://www.renesas.com

Renesas Electronics America Inc. 2880 Scott Boulevard Santa Clara, CA 95050-2554, U.S.A. Tel: +1-40-588-8000, Fax: +1-408-588-6130 Renesas Electronics Canada Limited 1101 Nicholson Road, Newmarket, Ontario L3Y 9C3, Canada Tel: +1-905-989-5041, Fax: +1-905-898-3220 Renesas Electronics Europe Limited Dukes Meadow, Milboard Road, Bourne End, Buckinghamshire, SL8 5FH, U.K Tel: +44-1628-651-700, Fax: +44-1628-651-804 Renesas Electronics Europe GmbH Arcadiastrasse 10, 40472 Düsseldorf, Germany Tel: +49-211-65030, Fax: +44-1628-651-804 Renesas Electronics (Shanghai) Co., Ltd. 7th Floor, Quantum Plaza, No.27 ZhiChunLu Haidian District, Beijing 100083, P.R.China Tel: +86-10-235-1155, Fax: +86-10-235-7679 Renesas Electronics (Shanghai) Co., Ltd. 7th Floor, Quantum Tower, S55 LanGao Rd., Putuo District, Shanghai, China Tel: +86-10-235-1155, Fax: +86-21-2226-0999 Renesas Electronics Hong Kong Limited Unit 1001-1613, 16/F., Tower 2, Grand Century Place, 193 Prince Edward Road West, Mongkok, Kowloon, Hong Kong Tel: +86-10-280-5175, Fax: +862-21-2226-0999 Renesas Electronics Hong Kong Limited Unit 101-1613, 16/F., Tower 2, Grand Century Place, 193 Prince Edward Road West, Mongkok, Kowloon, Hong Kong Tel: +880-24175-9600, Fax: +862-24175-9670 Renesas Electronics Mang Co., Ltd. 13F, No. 363, Fu Shing North Road, Taipei, Taiwan Tel: +882-74175-9600, Fax: +862-24175-9670 Renesas Electronics Mangyais Sdn.Bhd. Unit 906, Block B, Menara Amoorp, Amoorp Trade Centre, No. 18, Jln Persiaran Barat, 46050 Petaling Jaya, Selangor Darul Ehsan, Malaysia Tel: +652-3150, Singapore De. Ltd. Renesas Electronics Korea Co., Ltd. 12F, 234 Teheran-ro, Gangnan-Gu, Seoul, 135-080, Korea Tel: +652-3150, Singapore Tel. Ltd. Renesas Electronics Korea Co., Ltd. 12F, 234 Teheran-ro, Gangnan-Gu, Seoul, 135-080, Korea Tel: +652-358-3737, Fax: +62-2558-5141