


Single-In-Line Conformal Coated Capacitor Networks

C Series

- Isolated or bussed circuits
- 4 to 14 Leads



Electrical

Rated Voltage				25Vdc, 50Vdc, 100Vdc
Capacitance Range			10pF to 1µF	(Custom 2.2pF to 10pF max.)
Tolerance	J Tol. ±5%	K Tol. ±10%	M Tol. ±20%	Z Tol. +80% to -20%
Temperature Coefficient (% of Change)				Refer to Dielectric Table
Operating Temperature Range				CG & X7R: -55°C to +125°C Y5V: -30°C to +85°C

Dielectric Table

Dielectric	Characteristics	Values
X7R	±15% (-55 to +125°C)	1000pF to 1µF
Y5V	+22% to -82% (-30 to +85°C)	100nF to 1µF
CG (NPO)	±30ppm/°C	100pF to 1µF

Specifications subject to change without notice.

General Note

TT electronics reserves the right to make changes in product specification without notice or liability. All information is subject to TT electronics' own data and is considered accurate at time of going to print.



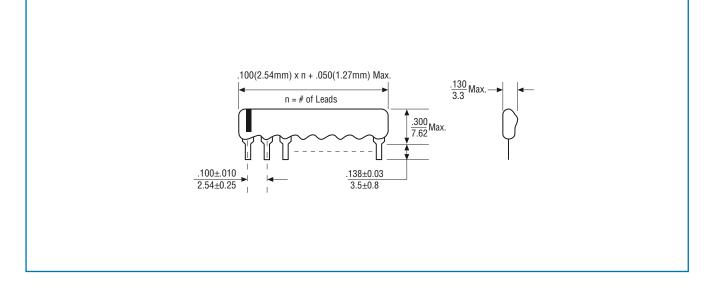
www.bitechnologies.com www.irctt.com www.welwyn-tt.com

Single-In-Line Conformal Coated Capacitor Networks

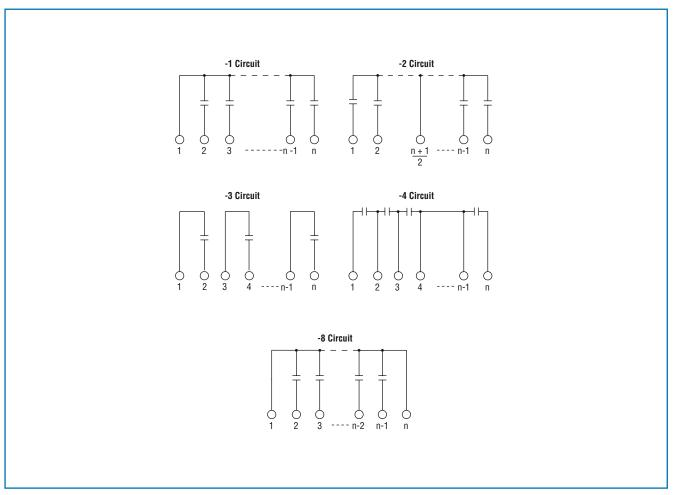


C Series

Outline Dimensions (Inch/mm)



Schematics



General Note

TT electronics reserves the right to make changes in product specification without notice or liability. All information is subject to TT electronics' own data and is considered accurate at time of going to print.

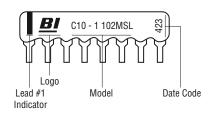
 Bitechnologies
 Melwyn

 www.bitechnologies.com
 www.irctt.com
 www.welwyn-tt.com

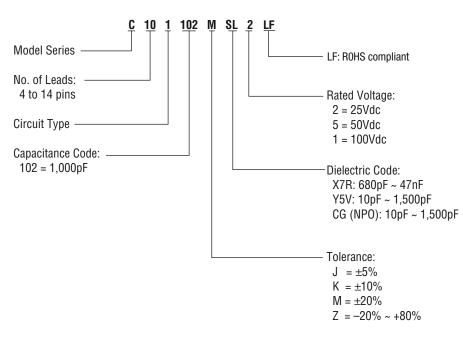


C Series

Typical Part Marking



Ordering Information



General Note

TT electronics reserves the right to make changes in product specification without notice or liability. All information is subject to TT electronics' own data and is considered accurate at time of going to print.



© TT electronics plc

www.bitechnologies.com www.irctt.com www.welwyn-tt.com