Vishay Dale



Metal Film Resistors, Industrial Power, Flameproof



FEATURES

- Small size suitable for 1/2 W, 1 W and 2 W applications
- High power rating, small size
- Flameproof, high temperature coating meets EIA RS-325-A
- Excellent high frequency characteristics
- Low noise
- Low voltage coefficient
- Tape and reel packaging for automatic insertion (52.4 mm inside tape spacing per EIA-296-E)



- Halogen-free according to IEC 61249-2-21 definition
- Compliant to RoHS directive 2002/95/EC

| STANDARD ELECTRICAL SPECIFICATIONS | | | | | | | |
|------------------------------------|---------------------|---|---|--|-----------------------|--------------------------|--|
| GLOBAL MODEL | HISTORICAL MODEL | POWER RATING P _{70°C} W | MAXIMUM WORKING VOLTAGE ⁽¹⁾ V | TEMPERATURE COEFFICIENT ± ppm/°C | TOLERANCE ± ppm/°C | RESISTANCE RANGE Ω | E-SERIES |
| CCF02 | CCF-2 | 2.0 | 350 | 100 | 1, 5 | 4.99 to 1M | 96 for 1 % tolerance 24 for 5 % tolerance |

Note

(1) Continuous working voltage shall be $\sqrt{P \times R}$ or maximum working voltage, whichever is less.

| Community to mage of the second secon | | | | |
|--|---------------------|--------------------|--|--|
| TECHNICAL SPECIFICATIONS | | | | |
| PARAMETER | UNIT | CCF02 | | |
| Rated Dissipation at 70 °C | W | 2.0 | | |
| Maximum Working Voltage | V | ≤ 350 | | |
| Insulation Voltage (1 Min) | V _{eff} | > 500 | | |
| Dielectric Strength | V _{AC} | 900 | | |
| Insulation Resistance | Ω | ≥ 10 ¹¹ | | |
| Operating Temperature Range | °C | - 65/+ 230 | | |
| Terminal Strength (Pull Test) | lb | 2 | | |
| Failure Rate | 10 ⁻⁹ /h | < 1 | | |
| Weight (Max.) | g | 0.35 | | |

| MATERIAL SPECIFICATIONS | | | |
|-------------------------|---|--|--|
| Element | Proprietary nickel-chrome film | | |
| Solderability | Satisfactory per MIL-STD-202, Method 208. | | |
| Core | Fire-cleaned high purity ceramic | | |
| Termination | Standard lead material is solder-coated copper. Solderable and weldable per MIL-STD-1276, Type C. | | |

MARKING

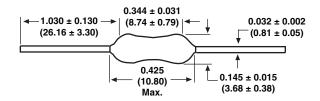
- 5 band colorband for \pm 1 %
- 4 band colorband for \pm 5 %

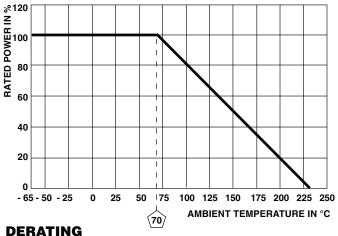
| GLOBAL PART NUMBER INFORMATION | | | | | | |
|---|---|------------------------|----------------------------|---|------------------|--|
| New Global Part Numbering: CCF02301RFKR36 (preferred part numbering format) | | | | | | |
| C C F 0 2 3 0 1 R F K R 3 6 | | | | | | |
| GLOBAL MODEL | RESISTANCE VALUE | TOLERANCE CODE | TEMPERATURE COEFFICIENT | PACKAGING | SPECIAL | |
| CCF02 | $\mathbf{R} = \Omega$ $\mathbf{K} = \mathbf{k}\Omega$ $\mathbf{M} = \mathbf{M}\Omega$ | F = ± 1 % J = ± 5 % | K = 100 ppm | E36 = Lead (Pb)-free, T/R (2500 piece R36 = Tin/Lead, | (up to 3 digits) | |
| | $4R99 = 4.99 \Omega$ $680K = 680 k\Omega$ $1M00 = 1.0 M\Omega$ | | | T/R (2500 piece | as applicable | |
| Historical Part Number example: CCF-23010F (will continue to be accepted) | | | | | | |
| CCF-2 | | 3010 | F | = | R36 | |
| HISTORICAL MO | DDEL RESI | STANCE VALUE | TOLERAN | CE CODE | PACKAGING | |

^{*} Pb containing terminations are not RoHS compliant, exemptions may apply

Vishay Dale

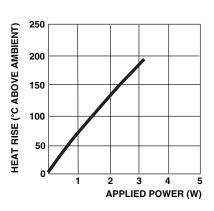
DIMENSIONS in inches (millimeters)





Surface temperatures were taken with an infrared pyrometer in + 25 °C still air.

Resistors were supported by their leads in test clips at a point 0.5" (12.70 mm) out from the resistor body ends.



THERMAL RESISTANCE

| PERFORMANCE | | | |
|---------------------------------|-------------------------------------|--|--|
| TEST | MAX. ΔR (TYPICAL TEST LOTS) | | |
| Thermal Shock | ± 1.0 % | | |
| Short Time Overload | ± 0.5 % | | |
| Low Temperature Operation | ± 0.5 % | | |
| Moisture Resistance | ± 1.5 % | | |
| Resistance to Soldering Heat | ± 0.5 % | | |
| Shock | ± 0.5 % | | |
| Vibration | ± 0.5 % | | |
| Terminal Strength | ± 0.5 % | | |
| Dielectric Withstanding Voltage | ± 0.5 % | | |
| Life | ± 2.0 % | | |

Document Number: 31012 Revision: 16-Feb-10



Legal Disclaimer Notice

Vishay

Disclaimer

ALL PRODUCT, PRODUCT SPECIFICATIONS AND DATA ARE SUBJECT TO CHANGE WITHOUT NOTICE TO IMPROVE RELIABILITY, FUNCTION OR DESIGN OR OTHERWISE.

Vishay Intertechnology, Inc., its affiliates, agents, and employees, and all persons acting on its or their behalf (collectively, "Vishay"), disclaim any and all liability for any errors, inaccuracies or incompleteness contained in any datasheet or in any other disclosure relating to any product.

Vishay makes no warranty, representation or guarantee regarding the suitability of the products for any particular purpose or the continuing production of any product. To the maximum extent permitted by applicable law, Vishay disclaims (i) any and all liability arising out of the application or use of any product, (ii) any and all liability, including without limitation special, consequential or incidental damages, and (iii) any and all implied warranties, including warranties of fitness for particular purpose, non-infringement and merchantability.

Statements regarding the suitability of products for certain types of applications are based on Vishay's knowledge of typical requirements that are often placed on Vishay products in generic applications. Such statements are not binding statements about the suitability of products for a particular application. It is the customer's responsibility to validate that a particular product with the properties described in the product specification is suitable for use in a particular application. Parameters provided in datasheets and/or specifications may vary in different applications and performance may vary over time. All operating parameters, including typical parameters, must be validated for each customer application by the customer's technical experts. Product specifications do not expand or otherwise modify Vishay's terms and conditions of purchase, including but not limited to the warranty expressed therein.

Except as expressly indicated in writing, Vishay products are not designed for use in medical, life-saving, or life-sustaining applications or for any other application in which the failure of the Vishay product could result in personal injury or death. Customers using or selling Vishay products not expressly indicated for use in such applications do so at their own risk and agree to fully indemnify and hold Vishay and its distributors harmless from and against any and all claims, liabilities, expenses and damages arising or resulting in connection with such use or sale, including attorneys fees, even if such claim alleges that Vishay or its distributor was negligent regarding the design or manufacture of the part. Please contact authorized Vishay personnel to obtain written terms and conditions regarding products designed for such applications.

No license, express or implied, by estoppel or otherwise, to any intellectual property rights is granted by this document or by any conduct of Vishay. Product names and markings noted herein may be trademarks of their respective owners.

Material Category Policy

Vishay Intertechnology, Inc. hereby certifies that all its products that are identified as RoHS-Compliant fulfill the definitions and restrictions defined under Directive 2011/65/EU of The European Parliament and of the Council of June 8, 2011 on the restriction of the use of certain hazardous substances in electrical and electronic equipment (EEE) - recast, unless otherwise specified as non-compliant.

Please note that some Vishay documentation may still make reference to RoHS Directive 2002/95/EC. We confirm that all the products identified as being compliant to Directive 2002/95/EC conform to Directive 2011/65/EU.